BUJY PLACE

THESIS COLLECTION

PRODUCTION DOCUMENTS AND FINAL SAMPLES

Summary



MKING Jessie Wrap Top

MKING Jessie Wrap Top

Style No. j7429L

Description Linen Viscose Slub

FSH683 Computerized Product Design

Size Scale

1st Sample XS-XL

Size Range Linen Blend Voile Main Fabric

Factory The Evans Group COO USA

Target Cost MOQ Leadtime 6 Weeks

04-19-2022 Created by/Author MARTHA KING

mking29@art.edu

MKING Jessie Wrap Top - Style #J7429L FSH683 Computerized Product Design , Tops, Spring, 2021

BOM > Set 1 of 1

| | COMPONENT | QTY | PLACEMENT | NOTES | SUPPLIER | F22 ALABASTER CODE: 11-0608 TCX INT CODE: MK-015 | MARIGOLD CODE: 16-1346 TCX INT CODE: MK-13 | OBLUE FOG CODE: 15-4008 TC) INT CODE: MK-12 |
|---|---|---------------|--|-------|--------------------|--|--|--|
| | | FAE | BRICS | | | | | |
| | MKING Harper Viscose Linen Slub Weave CODE: GFL HARPER | | | | | Var. Code: HARPER_TURMERIC | Var. Code: HARPER_TURMERIC | - MKING Harper |
| | Fabric width: 48" Status: In Development Country of Origin: USA Content: 85% Viscose 15% Linen MOQ: 200 Sample MOQ: 10 Production MOQ: 200 | 1.25 /yd | All self, cord tie, and binding | | Factory Sourced | Eggshell White Ext. Code: CD- White Price: \$8.45 | F22 Turmeric Custom Code: 15- 0954 TCX Int. Code: MK-018 Price: \$8.45 | Viscose Linen slub weave- GFL_HARPER n/a Price: \$8.45 |
| | | TF | RIMS | | | | | |
| ! | Fty Supply Thread CODE: pbAbhW Status: Approved Sample MOQ: 300 Sample LT: 30 days Production MOQ: 1000 Production LT: 60 days | 5 <i>i</i> yd | all seams | | | F22 Alabaster Custom Code: 11- 0608 TCX Int. Code: Mk-015 Price: \$0.00 | F22 Turmeric Custom Code: 15- 0954 TCX Int. Code: MK-018 Price: \$0.00 | Blue Fog Custom Code: 15-4008 TCX Int. Code: MK 12 Price: \$0.00 |
| | MKING Medium Weight Interfacing CODE: MKING#15 Fabric width: 60" Status: In Development Content: 100% Polyester Country of Origin: USA Production MOQ: N/A Production LT: N/A Status Remarks: Factory Sourced MOQ: 50 Leadtime: 2-3 Weeks | 0.25 /yd | cuff lining | | | Bright White Custom Code: 11- 0601 BW | Bright White Custom Code: 11- 0601 BW | Bright White Custom Code: 11-0601 BW |
| | | | DELC | | | Price: \$0.60 | Price: \$0.60 | Price: \$0.60 |
| | | LA | BELS | | | | | |
| | MKING Garment Brand Tag CODE: MKING#11 Status: In Development Content: 100% Cotton Country of Origin: USA Production MOQ: N/A Production LT: N/A Status Remarks: Factory Sourced MOQ: 1000 Leadtime: 2-4 Weeks | 1/Pieces | Center back neck | | | MKING Garment Brand Tag- MKING#11 n/a Price: \$0.5 | MKING Garment Brand Tag- MKING#11 n/a Price: \$0.5 | MKING Garment Brand Tag- MKING#11 n/a |
| | MKING Interior Garment Info Tag | | | | | Var. Code: IGT | Var. Code: IGT | Price: \$0.5 Var. Code: IGT |
| | CODE: MKING#12 Status: In Development Content: 100% Cotton Country of Origin: USA Production MOQ: N/A Production LT: N/A Status Remarks: Factory Sourced MOQ: 1000 Leadtime: 2-4 Weeks | 1/Pieces | Center back neck, behind brand tag | | | MKING Interior Garment Info Tag- MKING#12 n/a Color: White Price: \$0.10 Price: \$0.20 | MKING Interior Garment Info Tag- MKING#12 n/a Color: White Price: \$0.10 Price: \$0.20 | MKING Interior Garment Info Tag- MKING#12 n/a Color: White Price: \$0.10 Price: \$0.20 |
| i | MKING Hand Tad CODE: MKING#14 Status: In Development Content: Paper Country of Origin: USA Production MOQ: N/A Production LT: N/A Status Remarks: Factory Sourced MOQ: 1000 Leadtime: 2-4 Weeks | 1 /Pieces | pinned to right side seam | | | - MKING Hang Tag- MKING#14 n/a Price: \$0.5 | - MKING Hang Tag- MKING#14 n/a Price: \$0.5 | - MKING Hang Tag- MKING#14 n/a Price: \$0.5 |
| | Components 6 | | | | | Total \$11.91 | Total \$11.91 | Total \$11.9 |

Created with backbone © Academy of Art Page 2 of 27

Colorways



Images / Construction



Jesse Alabasater-1









Created with **backbone** © Academy of Art Page 3 of 27 Created with **backbone** © Academy of Art Page 11 of 27



Images / Construction

A1 AA

Front Design Specs

Comments (4)

A1 3 tuck pleats

A2 Self bias binding

A3 self fabric waist tie

A4 interfaced sleeve cuffs

Components (4)

B1 MKING Linen Blend Voile

B2 MKING Linen Blend Voile

B3 MKING Medium Weight Interfacing

B4 Fty Supply Thread

MKING Jessie Wrap Top - Style #J7429L FSH683 Computerized Product Design , Tops, Spring, 2021

Images / Construction

Comments (3)

A1 double layer back yoke

A2 tuck pleats

A3 self bias binding

Components (4)

MKING Linen Blend Voile

B2 MKING Linen Blend Voile

B3 MKING Linen Blend Voile

B4 Fty Supply Thread

A2 Back Design Specs

Created with backbone © Academy of Art Page 5 of 27 Created with backbone © Academy of Art

Page 6 of 27



Images / Construction

Page 7 of 27

Construction Details (3)

C1 Bound Seam with Single Needle Topstitch

C2 Superimposed seam

C3 Superimposed Seam with Single Needle Topstitch



MKING Jessie Wrap Top - Style #J7429L FSH683 Computerized Product Design , Tops, Spring, 2021

Images / Construction

Construction Details (8)

Superimposed Seam with Single Needle Topstitch

C2 Superimposed seam

C3 Superimposed Seam with Single Needle Topstitch

C4 Bound Seam with Single Needle Topstitch

C5 Bound Seam with Single Needle Topstitch

C6 Superimposed Seam with Single Needle Topstitch

C7 Superimposed seam

C8 Superimposed Seam with Single Needle Topstitch



Created with **backbone** © Academy of Art

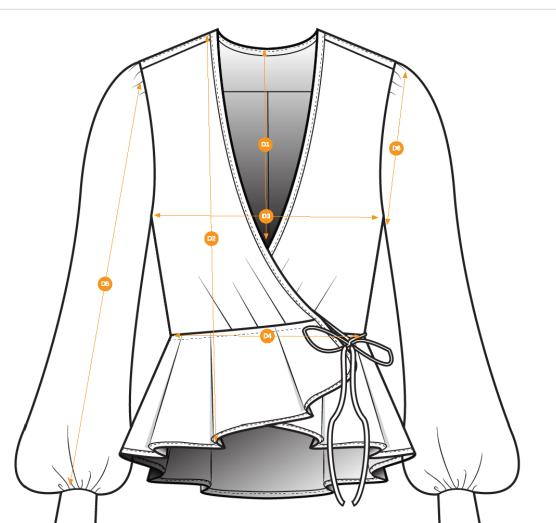
Created with backbone © Academy of Art

Page 8 of 27

Images / Construction

MKING Jessie Wrap Top - Style #J7429L FSH683 Computerized Product Design , Tops, Spring, 2021

Images / Construction



Front POM

Points of measure (6)

D1 Front Neck Drop

D2 Front Length from High Point Shoulder (HPS)

D3 Chest Circumference

D4 Waist Circum ference

D5 Sleeve Length

D6 sleeve opening circ



Points of measure (4)

D1 Across shoulder

D2 Sweep Circumference

D3 cuff Opening circ

D4 Back Neck Drop

Created with backbone © Academy of Art Page 9 of 27 Created with backbone © Academy of Art Page 10 of 27

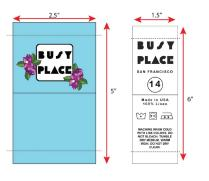
Images / Packaging/Artwork





Parrot Hang Tag





Interior Garment Tags

MKING Jessie Wrap Top - Style #J7429L FSH683 Computerized Product Design , Tops, Spring, 2021 Size Specifications - Graded Rules

Sample Size: L

| POINT OF MEASURE | CODE | HOW TO MEASURE | CRITICAL | TYPE | TOLERANCE | XS | S | M | L | XL | XXL |
|---|-------------|---|----------|------|-----------|-----------|---------|---------|-----------|--------|----------|
| Front Length from High Point Shoulder (HPS) | FRT LGT | Measure from HPS to bottom hem edge | false | Full | 1/4 in | -1/2 in | -1/2 in | -1/2 in | 24 in | 1/2 in | 1/2 in |
| Front Neck Drop | FRT NK | Create a parallel line along back neck, measure down to front neck edge | false | Full | 1/8 in | -1/4 in | -1/4 in | -1/4 in | 10 in | 1/4 in | 1/4 in |
| Chest Circumference | CHT CIRC | Measure 1" below armhole - across edge to edge | true | Full | 1/2 in | -3 in | -2 in | -1 in | 39 1/2 in | 2 in | 3 in |
| Waist Circumference | WST CIRC | Measure along waist, edge to edge | true | Full | 1/2 in | -3 in | -2 in | -1 in | 35 in | 2 in | 3 in |
| Sleeve Length | SLVLNT | Measure from shoulder seam to sleeve edge | false | Full | 1/4 in | -1/2 in | -1/2 in | -1/2 in | 30 in | 1/2 in | 1/2 in |
| sleeve opening circ | SLV OPENING | Sleeve opening edge to edge | true | Half | 1/4 in | -1/2 in | -1/2 in | -1/2 in | 4 3/8 in | 1/2 in | 1/2 in |
| Sweep Circumference | SWP CIRC | Measure along bottom hem edge to edge | false | Full | 1/2 in | -3 in | -2 in | -1 in | 60 in | 2 in | 3 in |
| Back Neck Drop | BKNK | Create a parallel line along back neck, measure down to back neck edge | true | Full | 1/8 in | -1/4 in | -1/4 in | -1/4 in | 1 3/4 in | 1/4 in | 1/4 in |
| wearers left front bodice waist width | GNtkJ1 | use for wrap silhouettes. measure at waist from side seam to edge of left wrap piece. | true | Full | 1/8 in | -1 1/2 in | -1 in | -1/2 in | 17 1/2 in | 1 in | 1 1/2 in |
| Wearers Left front hem sweep | ao27mf | use for wrap silhouettes: measure from side seam at hem to edge of left hem. | false | Full | 1/4 in | -1 1/2 in | -1 in | -1/2 in | 32 in | 1 in | 1 1/2 in |
| Waist tie length | Wml Gm0 | length of tie attached to side seam and edge of left waist panel | false | Full | 1/4 in | -3 in | -2 in | -1 in | 21 in | 2 in | 3 in |
| waist tie width | hXxQ9v | measure width of waist tie | false | Full | 1/16 in | 0 in | 0 in | 0 in | 1/4 in | 0 in | 0 in |
| Neck width | NK WDTH | Inside neck edge to edge | true | Half | 1/8 in | -5/8 in | -1/2 in | -3/8 in | 10 in | 3/8 in | 1/2 in |
| Across shoulder | ACR SHLDR | Shoulder seam to shoulder Seam | true | Full | 1/4 in | -5/8 in | -1/2 in | -3/8 in | 15 1/2 in | 3/8 in | 1/2 in |
| cuff Opening circ | Sh7SZ0 | measure opening at sleeve cuff wrist edge | false | Full | 1/4 in | -1/2 in | -1/2 in | -1/2 in | 9 in | 1/2 in | 1/2 in |

Created with backbone © Academy of Art Page 12 of 27 Created with backbone © Academy of Art Page 16 of 27



MKING Jessie Wrap Top - Style #J7429L FSH683 Computerized Product Design , Tops, Spring, 2021

Size Specifications - Graded Measurements

Sample Size: L

| POINT OF MEASURE | CODE | HOW TO MEASURE | CRITICAL | TYPE | TOLERANCE | xs | S | M | L | XL | XXL |
|---|-------------|---|----------|------|-----------|-----------|-----------|-----------|-----------|-----------|-----------|
| Front Length from High Point Shoulder (HPS) | FRT LGT | Measure from HPS to bottom hem edge | false | Full | 1/4 in | 22 1/2 in | 23 in | 23 1/2 in | 24 in | 24 1/2 in | 25 in |
| Front Neck Drop | FRT NK | Create a parallel line along back neck, measure down to front neck edge | false | Full | 1/8 in | 9 1/4 in | 9 1/2 in | 9 3/4 in | 10 in | 10 1/4 in | 10 1/2 in |
| Chest Circumference | CHT CIRC | Measure 1" below armhole - across edge to edge | true | Full | 1/2 in | 33 1/2 in | 36 1/2 in | 38 1/2 in | 39 1/2 in | 41 1/2 in | 44 1/2 in |
| Waist Circumference | WST CIRC | Measure along waist, edge to edge | true | Full | 1/2 in | 29 in | 32 in | 34 in | 35 in | 37 in | 40 in |
| Sleeve Length | SLV LNT | Measure from shoulder seam to sleeve edge | false | Full | 1/4 in | 28 1/2 in | 29 in | 29 1/2 in | 30 in | 30 1/2 in | 31 in |
| sleeve opening circ | SLV OPENING | Sleeve opening edge to edge | true | Half | 1/4 in | 2 7/8 in | 3 3/8 in | 3 7/8 in | 4 3/8 in | 4 7/8 in | 5 3/8 in |
| Sweep Circumference | SWP CIRC | Measure along bottom hem edge to edge | false | Full | 1/2 in | 54 in | 57 in | 59 in | 60 in | 62 in | 65 in |
| Back Neck Drop | BK NK | Create a parallel line along back neck, measure down to back neck edge | true | Full | 1/8 in | 1 in | 1 1/4 in | 1 1/2 in | 1 3/4 in | 2 in | 2 1/4 in |
| wearers left front bodice waist width | GNtkJ1 | use for wrap silhouettes. measure at waist from side seam to edge of left wrap piece. | true | Full | 1/8 in | 14 1/2 in | 16 in | 17 in | 17 1/2 in | 18 1/2 in | 20 in |
| Wearers Left front hem sweep | ao27mf | use for wrap silhouettes: measure from side seam at hem to edge of left hem. | false | Full | 1/4 in | 29 in | 30 1/2 in | 31 1/2 in | 32 in | 33 in | 34 1/2 in |
| Waist tie length | WmlGm0 | length of tie attached to side seam and edge of left waist panel | false | Full | 1/4 in | 15 in | 18 in | 20 in | 21 in | 23 in | 26 in |
| waist tie width | hXxQ9v | measure width of waist tie | false | Full | 1/16 in | 1/4 in | 1/4 in | 1/4 in | 1/4 in | 1/4 in | 1/4 in |
| Neck width | NK WDTH | Inside neck edge to edge | true | Half | 1/8 in | 8 1/2 in | 9 1/8 in | 9 5/8 in | 10 in | 10 3/8 in | 10 7/8 in |
| Across shoulder | ACR SHLDR | Shoulder seam to shoulder Seam | true | Full | 1/4 in | 14 in | 14 5/8 in | 15 1/8 in | 15 1/2 in | 15 7/8 in | 16 3/8 in |
| cuff Opening circ | Sh7SZ0 | measure opening at sleeve cuff wrist edge | false | Full | 1/4 in | 7 1/2 in | 8 in | 8 1/2 in | 9 in | 9 1/2 in | 10 in |



Compare Samples

Sample Size: L

| POINT OF MEASURE | CODE | HOW TO MEASURE | CRITICAL | TYPE | TOLERANCE |
|---|-------------|---|----------|------|-----------|
| Front Length from High Point Shoulder (HPS) | FRT LGT | Measure from HPS to bottom hem edge | false | Full | 1/4 in |
| Front Neck Drop | FRT NK | Create a parallel line along back neck, measure down to front neck edge | false | Full | 1/8 in |
| Chest Circumference | CHT CIRC | Measure 1" below armhole - across edge to edge | true | Full | 1/2 in |
| Waist Circumference | WST CIRC | Measure along waist, edge to edge | true | Full | 1/2 in |
| Sleeve Length | SLV LNT | Measure from shoulder seam to sleeve edge | false | Full | 1/4 in |
| sleeve opening circ | SLV OPENING | Sleeve opening edge to edge | true | Half | 1/4 in |
| Sweep Circumference | SWP CIRC | Measure along bottom hem edge to edge | false | Full | 1/2 in |
| Back Neck Drop | BK NK | Create a parallel line along back neck, measure down to back neck edge | true | Full | 1/8 in |
| wearers left front bodice waist width | GNtkJ1 | use for wrap silhouettes, measure at waist from side seam to edge of left wrap piece. | true | Full | 1/8 in |
| Wearers Left front hem sweep | ao27mf | use for wrap silhouettes: measure from side seam at hem to edge of left hem. | false | Full | 1/4 in |
| Waist tie length | WmlGm0 | length of tie attached to side seam and edge of left waist panel | false | Full | 1/4 in |
| waist tie width | hXxQ9v | measure width of waist tie | false | Full | 1/16 in |
| Neck width | NK WDTH | Inside neck edge to edge | true | Half | 1/8 in |
| Across shoulder | ACR SHLDR | Shoulder seam to shoulder Seam | true | Full | 1/4 in |
| cuff Opening circ | Sh7SZ0 | measure opening at sleeve cuff wrist edge | false | Full | 1/4 in |

Created with backbone © Academy of Art Page 17 of 27 Created with backbone © Academy of Art Page 18 of 27

BUSY PLACE COLLECTION LOOKBOOK

MKING Ozzy Dress - Style #08Ydm FSH683 Computerized Product Design , Dresses, Spring, 2021

Summary



MKING Ozzy Dress

Style No. Description Maxi Dress with plunging neckline and bishop sleeves. FSH683 Computerized Product Design Division Dresses Category Season Year 2021 M -Sample size Size Scale XS S M L XL XXL Style Status In Development Development Status 1st Sample XS-XL Viscose COO USA Target Cost MOQ Leadtime 6 Weeks Created by/Author 04-19-2022 MARTHA KING mking29@art.edu

MKING Ozzy Dress



BOM > Set 1 of 1

| COMPONENT | QTY | PLACEMENT | NOTES | SUPPLIER | WHOUSE PRINT CODE: CUSTOM PRINT INT CODE: MK- P001 |
|---|-----------|------------------------------|-------|----------|---|
| FABRICS | | | | | |
| MKING Printed Viscose Twill (Swatchon Digital Print) CODE: WqMNA Status: In Development | 3 /yd | All Self | | | - MKING Printed Viscose Twill (Swatchon Digital Print)- WqMNA n/a color: House Print Price: \$5.28 |
| MKING Viscose Challis CODE: J7LUz Fabric width: 58 Country of Origin: Korea Status: In Development Content: 100% Viscose Status Remarks: Factory Sourced MOQ: 50 Leadtime: 2-3 Weeks |) 1.5 /yd | All Lining/facings | | | Cappucino Custom Code: Custom Color Int. Code: MK-4 Price: \$4.95 |
| TRIMS | | | | | |
| MKING Invisible Zipper CODE: MKING #8 Status: In Development Country of Origin: USA Content: Nylon Status Remarks: Factory Sourced MOQ: 10 Leadlime: 1-2 Weeks | 1/Pieces | Left side seam | | | Rio Red Custom Code: 19-1656 Int. Code: MK-05 Ext. Code: Cranberry Length: 12in Price: \$0.60 |
| Fty Supply Thread CODE: pbAbhW Status: Approved Status Remarks: Approved Sample MOQ: 300 Sample LT: 30 days Production MOQ: 1000 Production LT: 60 days | | All Seams | | | Rio Red Custom Code: 19-1656 Int. Code: MK-05 Ext. Code: Cranberry Price: \$0.00 |
| MKING Medium Weight Interfacing CODE: MKING#15 Fabric width: 60" Status: In Development Content: 100% Polyester Country of Origin: USA Production MOQ: N/A Production LT: N/A Status Remarks: Factory Sourced MOQ: 50 Leadtime: 2-3 Weeks | 0.25 /yd | fused to lining at neckline | | | Bright White Custom Code: 11-0601 BW Price: \$0.60 |
| LABELS | | | | | |
| MKING Interior Garment Info Tag CODE: MKING#12 Status: In Development Content: 100% Cotton Country of Origin: USA Production MOQ: N/A Production LT: N/A Status Remarks: Factory Sourced MOQ: 1000 Leadtime: 2-4 Weeks | 1 /Pieces | center back neck | | | Var. Code: IGT MKING Interior Garment Info Tag- MKING#12 n/a Color: White Price: \$0.10 Price: \$0.20 |
| MKING Garment Brand Tag CODE: MKING#11 Status: In Development Content: 100% Cotton Country of Origin: USA Production MOQ: N/A Production LT: N/A Status Remarks: Factory Sourced MOQ: 1000 Leadtime: 2-4 Weeks | 1/Pieces | center back neck | | | MKING Garment Brand Tag- MKING#11 n/a Price: \$0.5 |
| MKING Hang Tag CODE: MKING#14 Status: In Development Content: Paper Country of Origin: USA Production MOQ: N/A Production LT: N/A Status Remarks: Factory Sourced MOQ: 1000 Leadtime: 2-4 Weeks | 1/Pieces | pinned to right side seam | | | - MKING Hang Tag- MKING#14 n/a Price: \$0.5 |
| Components | 3 | | | | Total \$25.21 |

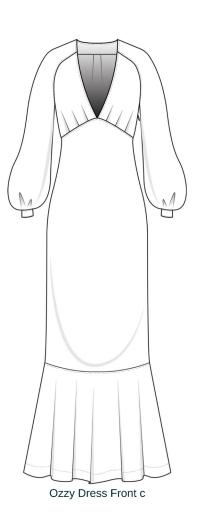
Created with backbone S Academy of Art Page 2 of 21

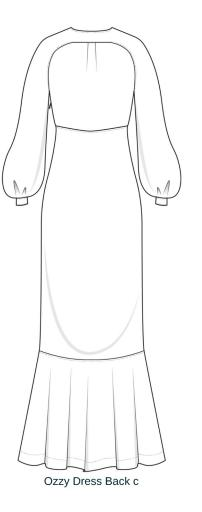


ozzy smaller house-1







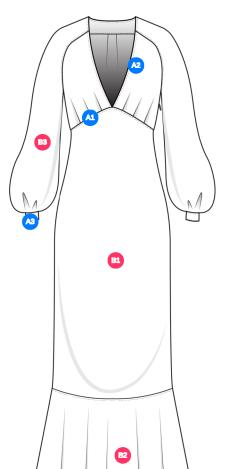


Page 3 of 21 Created with backbone © Academy of Art Created with backbone Page 4 of 21 © Academy of Art

Images / Construction



Images / Construction



Front Design Specs

Comments (3)

A1 knife pleat

A2 lining to face edge finish

A3 cuff self fabric double back

Components (3)

B1 MKING PFP Viscose Challis

B2 MKING PFP Viscose Challis

B3 MKING PFP Viscose Challis



Comments (1)

A1 box pleat

Components (2)

B1 MKING Invisible Zipper

B2 Fty Supply Thread

Created with backbone © Academy of Art Page 5 of 21 Created with backbone © Academy of Art Page 6 of 21

Images / Construction

Page 7 of 21

Construction Details (1)

2 Fold Bendback Hem with Single Needle Topstitch

Created with backbone © Academy of Art

Front Construction

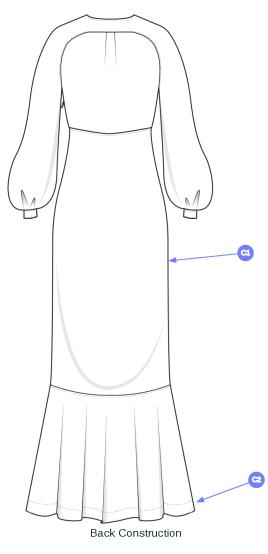


Images / Construction

Construction Details (2)

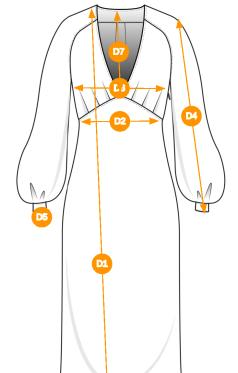
C1 Superimposed seam

2 Fold Bendback Hem with Single Needle Topstitch



Created with backbone © Academy of Art Page 8 of 21

Images / Construction



POM's Front

Points of measure (7)

D1 Front Length from High Point Shoulder (HPS)

D2 Waist Circumference

D3 Chest Circumference

D4 Sleeve Length

D5 sleeve opening circ

D6 Sweep Circumference

D7 Front Neck Drop



Images / Construction

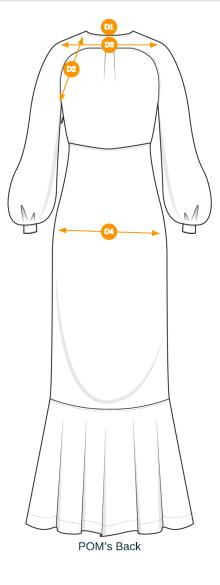
Points of measure (4)

D1 Back Neck Drop

D2 Armhole Straight

D3 Across shoulder

Low Hip Circumference



Created with backbone © Academy of Art Page 9 of 21 Created with backbone © Academy of Art Page 10 of 21



Images / Packaging/Artwork



Interior Garment info Tag







BP garment tag-1

MKING Ozzy Dress - Style #08Ydm FSH683 Computerized Product Design , Dresses, Spring, 2021

Size Specifications - Graded Rules

Sample Size: M

| POINT OF MEASURE | CODE | HOW TO MEASURE | CRITICAL | TYPE | TOLERANCE | XS | S | M | L | XL | XXL |
|---|-------------|---|----------|------|-----------|---------|---------|-----------|------|--------|--------|
| Front Length from High Point Shoulder (HPS) | FRT LGT | Measure from HPS to bottom hem edge | false | Full | 1/4 in | -1/2 in | -1/2 in | 58 in | 0 in | 1/2 in | 1/2 in |
| Front Neck Drop | FRT NK | Create a parallel line along back neck, measure down to front neck edge | false | Full | 1/8 in | -1/4 in | -1/4 in | 11 3/4 in | 0 in | 1/4 in | 1/4 in |
| Chest Circumference | CHT CIRC | Measure 1" below armhole - across edge to edge | true | Full | 1/2 in | 0 in | -2 in | 43 in | 0 in | 2 in | 3 in |
| Waist Circumference | WST CIRC | Measure along waist, edge to edge | true | Full | 1/2 in | -3 in | -2 in | 39 in | 0 in | 2 in | 3 in |
| Sleeve Length | SLV LNT | Measure from shoulder seam to sleeve edge | false | Full | 1/4 in | -1/2 in | -1/2 in | 29 1/2 in | 0 in | 1/2 in | 1/2 in |
| sleeve opening circ | SLV OPENING | Sleeve opening edge to edge | true | Half | 1/4 in | -1/2 in | -1/2 in | 4 in | 0 in | 1/2 in | 1/2 in |
| Across shoulder | ACR SHLDR | Shoulder seam to shoulder Seam | true | Full | 1/4 in | -5/8 in | -1/2 in | 16 1/8 in | 0 in | 1/2 in | 5/8 in |
| Armhole Circumference Curved | ARH CIRC | Measure along armhole seam | false | Half | 1/8 in | -1 in | -3/4 in | 10 in | 0 in | 3/4 in | 1 in |
| Armhole Straight | ARH STRT | Straight underarm seam to neck seam | true | Half | 1/8 in | -1 in | -3/4 in | 10 1/2 in | 0 in | 3/4 in | 1 in |
| Back Neck Drop | BK NK | Create a parallel line along back neck, measure down to back neck edge | true | Full | 1/8 in | -1/4 in | -1/4 in | 1 1/4 in | 0 in | 1/4 in | 1/4 in |
| Neck width | NK WDTH | Inside neck edge to edge | true | Half | 1/8 in | -5/8 in | -1/2 in | 7 7/8 in | 0 in | 1/2 in | 5/8 in |
| Sweep Circumference | SWP CIRC | Measure along bottom hem edge to edge | false | Full | 1/2 in | -3 in | -2 in | 119 in | 0 in | 2 in | 3 in |
| Low Hip Circumference | LH CIRC | Measure 7" down from natural waist, perpendicular edge to edge | true | Full | 1/2 in | 0 in | 0 in | 50 in | 0 in | 0 in | 0 in |

Created with backbone © Academy of Art Page 11 of 21 Page 14 of 21



Size Specifications - Graded Measurements

Sample Size: M

| POINT OF MEASURE | CODE | HOW TO MEASURE | CRITICAL | TYPE | TOLERANCE | XS | S | M | L | XL | XXL |
|---|-------------|---|----------|------|-----------|-----------|-----------|-----------|-----------|-----------|-----------|
| Front Length from High Point Shoulder (HPS) | FRT LGT | Measure from HPS to bottom hem edge | false | Full | 1/4 in | 57 in | 57 1/2 in | 58 in | 58 1/2 in | 59 in | 59 1/2 in |
| Front Neck Drop | FRT NK | Create a parallel line along back neck, measure down to front neck edge | false | Full | 1/8 in | 11 1/4 in | 11 1/2 in | 11 3/4 in | 12 in | 12 1/4 in | 12 1/2 in |
| Chest Circumference | CHT CIRC | Measure 1" below armhole - across edge to edge | true | Full | 1/2 in | 41 in | 41 in | 43 in | 44 in | 46 in | 49 in |
| Waist Circumference | WST CIRC | Measure along waist, edge to edge | true | Full | 1/2 in | 34 in | 37 in | 39 in | 40 in | 42 in | 45 in |
| Sleeve Length | SLV LNT | Measure from shoulder seam to sleeve edge | false | Full | 1/4 in | 28 1/2 in | 29 in | 29 1/2 in | 30 in | 30 1/2 in | 31 in |
| sleeve opening circ | SLV OPENING | Sleeve opening edge to edge | true | Half | 1/4 in | 3 in | 3 1/2 in | 4 in | 4 1/2 in | 5 in | 5 1/2 in |
| Across shoulder | ACR SHLDR | Shoulder seam to shoulder Seam | true | Full | 1/4 in | 15 in | 15 5/8 in | 16 1/8 in | 16 1/2 in | 17 in | 17 5/8 in |
| Armhole Circumference Curved | ARH CIRC | Measure along armhole seam | false | Half | 1/8 in | 8 1/4 in | 9 1/4 in | 10 in | 10 1/2 in | 11 1/4 in | 12 1/4 in |
| Armhole Straight | ARH STRT | Straight underarm seam to neck seam | true | Half | 1/8 in | 8 3/4 in | 9 3/4 in | 10 1/2 in | 11 in | 11 3/4 in | 12 3/4 in |
| Back Neck Drop | BK NK | Create a parallel line along back neck, measure down to back neck edge | true | Full | 1/8 in | 3/4 in | 1 in | 1 1/4 in | 1 1/2 in | 1 3/4 in | 2 in |
| Neck width | NK WDTH | Inside neck edge to edge | true | Half | 1/8 in | 6 3/4 in | 7 3/8 in | 7 7/8 in | 8 1/4 in | 8 3/4 in | 9 3/8 in |
| Sweep Circumference | SWP CIRC | Measure along bottom hem edge to edge | false | Full | 1/2 in | 114 in | 117 in | 119 in | 120 in | 122 in | 125 in |
| Low Hip Circumference | LH CIRC | Measure 7" down from natural waist, perpendicular edge to edge | true | Full | 1/2 in | 50 in | 50 in | 50 in | 50 in | 50 in | 50 in |



Compare Samples

Sample Size: M

| POINT OF MEASURE | CODE | HOW TO MEASURE | CRITICAL | TYPE | TOLERANCE |
|---|-------------|---|----------|------|-----------|
| Front Length from High Point Shoulder (HPS) | FRT LGT | Measure from HPS to bottom hem edge | false | Full | 1/4 in |
| Front Neck Drop | FRT NK | Create a parallel line along back neck, measure down to front neck edge | false | Full | 1/8 in |
| Chest Circumference | CHT CIRC | Measure 1" below armhole - across edge to edge | true | Full | 1/2 in |
| Waist Circumference | WST CIRC | Measure along waist, edge to edge | true | Full | 1/2 in |
| Sleeve Length | SLV LNT | Measure from shoulder seam to sleeve edge | false | Full | 1/4 in |
| sleeve opening circ | SLV OPENING | Sleeve opening edge to edge | true | Half | 1/4 in |
| Across shoulder | ACR SHLDR | Shoulder seam to shoulder Seam | true | Full | 1/4 in |
| Armhole Circumference Curved | ARH CIRC | Measure along armhole seam | false | Half | 1/8 in |
| Armhole Straight | ARH STRT | Straight underarm seam to neck seam | true | Half | 1/8 in |
| Back Neck Drop | BK NK | Create a parallel line along back neck, measure down to back neck edge | true | Full | 1/8 in |
| Neck width | NK WDTH | Inside neck edge to edge | true | Half | 1/8 in |
| Sweep Circumference | SWP CIRC | Measure along bottom hem edge to edge | false | Full | 1/2 in |
| Low Hip Circumference | LH CIRC | Measure 7" down from natural waist, perpendicular edge to edge | true | Full | 1/2 in |

Created with backbone © Academy of Art Page 15 of 21 Created with backbone © Academy of Art Page 16 of 21

Summary

VIKING Parkwide Coat - Style #V3bXN -SH683 Computerized Product Design , Outerwear



MKING Parkwide Coat

MKING Parkwide Coat Name

Style No. V3bXN

Division FSH683 Computerized Product Design

Category Outerwear

Size Scale

M -Sample size

XS S M L XL XXL

In Development Style Status

XS-XL Size Range Created by/Author 04-19-2022

> MARTHA KING mking29@art.edu



BOM > Set 1 of 1

| | COMPONENT | QTY | PLACEMENT | NOTES | SUPPLIER | F22 MIDNIGHT CODE: 19-4003 TCX |
|---|---|-----------|---|-------|--------------------|---|
| | FABRIC | S | | | | |
| 1 | MKING Everest Wool/Poly Melton Coating CODE: GFL_EVEREST Fabric width: 58" Status: In Development Country of Origin: USA Content: 60% Poly, 40% Wool MOQ: 200 Sample MOQ: 10 Production MOQ: 200 | 2.75 /yd | All Self | | Factory Sourced | Black Custom Code: 19- 4003 Price: \$13.75 |
| 2 | MKING Recycled Poly Lining CODE: MK-L001 Status: In Development Content: 100% Recycled Polyester MOQ: 100 Sample MOQ: 10 | 1.75 /yd | Sleeve lining | | | F22 Midnight Custom Code: 19- 4003 TCX Price: \$4.50 |
| 3 | MKING Medium Weight Interfacing CODE: MKING#15 Fabric width: 60" Status: In Development Content: 100% Polyester Country of Origin: USA Production MOQ: N/A Production LT: N/A Status Remarks: Factory Sourced MOQ: 50 Leadtime: 2-3 Weeks | 1.5 /yd | LAPEL, COLLAR, CUFF, HEMS, SHOULDERS | | | Bright White Custom Code: 11- 0601 BW Price: \$0.60 |
| | TRIMS | | | | | |
| 4 | MKING ABM Wooden Shank Button CODE: MK-ABM-WD-236 Status: In Development | 4 /Pieces | CF | | | - MKING ABM Wooden Shank Button- MK- ABM-WD-236 n/a Size: 36L Price: \$0.08 |
| 5 | Fty Supply Thread CODE: pbAbhW Status: Approved Status Remarks: Approved Sample MOQ: 300 Sample LT: 30 days Production MOQ: 1000 Production LT: 60 days | 20 /yd | all seams | | | Jet Black Custom Code: 19- 0303 Int. Code: Basic Black Price: \$0.00 |
| 6 | MKING Garment Brand Tag CODE: MKING#11 Status: In Development Content: 100% Cotton Country of Origin: USA Production MOQ: N/A Production LT: N/A Status Remarks: Factory Sourced MOQ: 1000 Leadtime: 2-4 Weeks | 1/Pieces | STITCHED 1" BELOW CENTER BACK NECK FACING | | | - MKING Garment Brand Tag- MKING#11 n/a |
| 7 | MKING Interior Garment Info Tag CODE: MKING#12 Status: In Development Content: 100% Cotton Country of Origin: USA Production MOQ: N/A Production LT: N/A Status Remarks: Factory Sourced MOQ: 1000 Leadtime: 2-4 Weeks | 1 /Pieces | SEAM ALLOWANCE TUCKED BEHING GARMENT BRAND TAG | | | Var. Code: IGT MKING Interior Garment Info Tag- MKING#12 n/a Color: White Price: \$0.10 Price: \$0.20 |
| | PACKAGII | NG | | | | |
| 8 | MKING Hand Tag CODE: MKING#14 Status: In Development Content: Paper Country of Origin: USA Production MOQ: N/A Production LT: N/A Status Remarks: Factory Sourced MOQ: 1000 Leadtime: 2-4 Weeks | 1/Pieces | PINNED TO WEARERS LEFT ARMPIT | | | - MKING Hang Tag- MKING#14 n/a Price: \$0.5 |

Created with backbone Page 2 of 26 © Academy of Art

Colorways



Images / Construction




Parkwide with lining



F22 Midnight
 Custom Code: 19-4003 TCX
 Parkwide Coat black-1





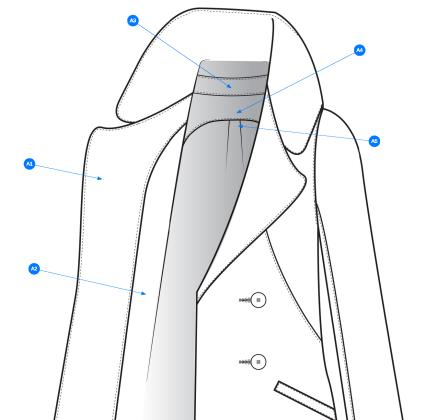
Double Breasted jacket back

Created with backbone © Academy of Art Page 4 of 26 © Academy of Art Page 5 of 26

(

Images / Construction

Page 6 of 26



Comments (5)

- A1 Front Facing
- A2 Interior Lining
- A3 collar stand
- A4 Back Neck Facing
- A5 box pleat interior lining

MKING Parkwide Coat - Style #V3bXN FSH683 Computerized Product Design , Outerwear

Images / Construction

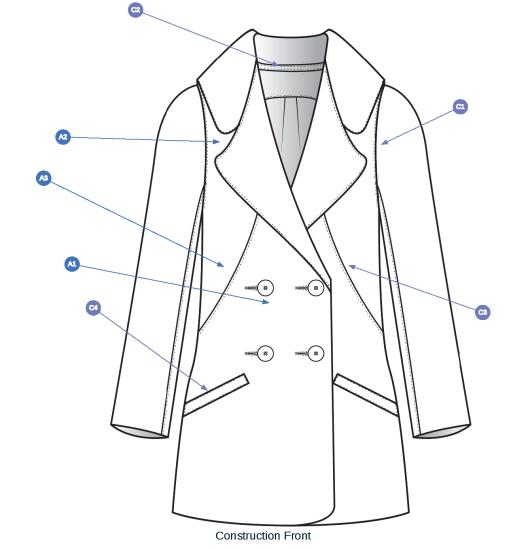
Comments (3)

- A1 Double Breasted with 4 Buttons
- A2 Notched Lapel
- A3 Waist shaping hidden in diagonal front panel seam.

Construction Details (4)

- C1 Superimposed Seam with Single Needle Topstitch
- C2 Collar Stand
- C3 Superimposed Seam with Single Needle Topstitch
- C4 Single Welt Pocket





Created with backbone © Academy of Art

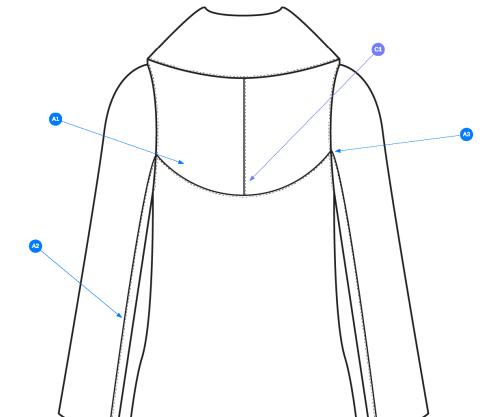
Parkwide half open

Created with backbone © Academy of Art

Page 7 of 26

Images / Construction

· ·



Construction Back

Comments (3)

A1 Curved back yoke

A2 2 piece sleeve

A3 Seams kiss at armhole

Construction Details (1)

C1 Superimposed Seam with Single Needle Topstitch



Images / Construction

Points of measure (6)

Ollar stand height at CB

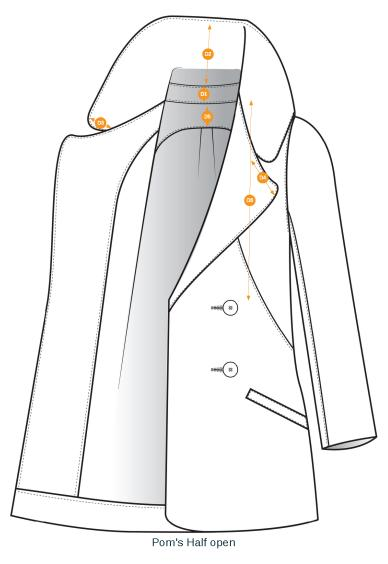
D2 Collar Height at CB

D3 Collar width

D4 Lapel Width

D5 Back Neck Facing Height

D6 Break Point

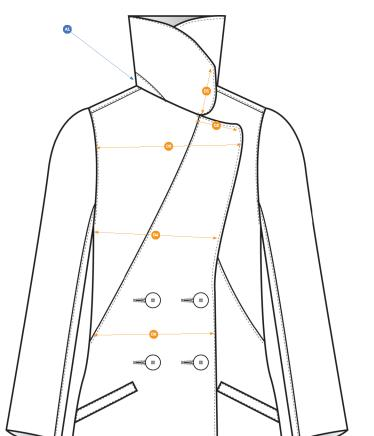


Created with backbone © Academy of Art Page 8 of 26

Created with **backbone** S Academy of Art Page 9 of 26

Images / Construction





parkwide collar up

Comments (1)

A1 Collar stand

Points of measure (6)

Ollar width

D2 Lapel Width

D3 Front Panel: Across front

D4 Front Panel: Chest Width

D5 Front Panel: Sweep Width

D6 Front Panel: Waist width 18" below HPS



Images / Construction

Points of measure (12)

D1 Front diagonal seam location: At side seam

D2 Side Seam to pocket

D3 Sweep Circumference

D4 Waist Circumference

D5 Chest Circumference

D6 Across Front (MK)

D7 Across shoulder

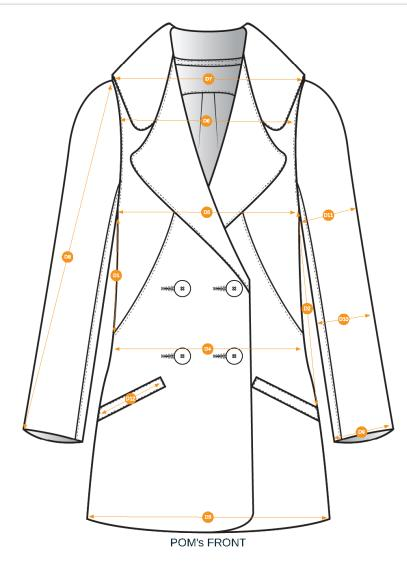
D8 Sleeve Length

D9 sleeve opening circ

D10 Elbow Width

Bicep Width

Pocket Opening



Created with backbone

© Academy of Art

Page 10 of 26

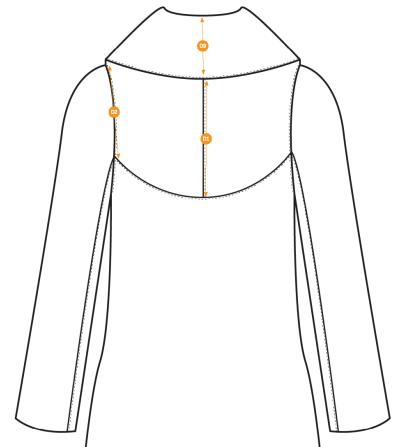
Created with backbone

© Academy of Art

Page 11 of 26

Images / Construction

3



POM'S Back

Points of measure (3)

D1 Back Yoke Height at CB

D2 Back yoke height at armhole

D3 Collar Height at CB



Images / Construction

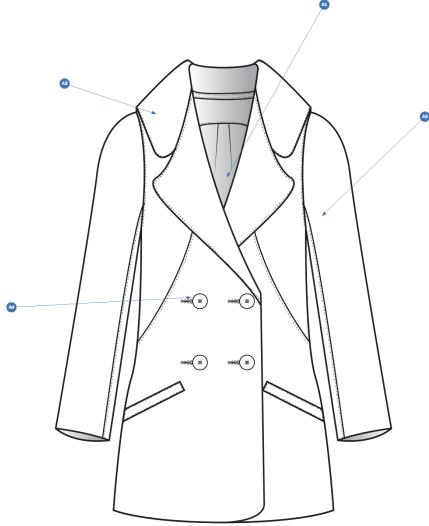
Comments (4)

A1 Lining fabric

A2 Wool/recycled polyester twill with print

A3 heavyweight interfacing

4 hole flat corozo nut button

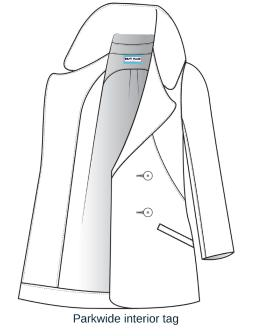


Double Breasted jacket front C (copy) (copy)

Created with backbone © Academy of Art Page 12 of 26 Page 12 of 26 Page 13 of 26



Images / Packaging/Artwork







BP garment tag-1

HOUSES Hang Tag f-1

MKING Parkwide Coat - Style #V3bXN FSH683 Computerized Product Design , Outerwear

Size Specifications - Graded Rules

Sample Size: M

| POINT OF MEASURE | CODE | HOW TO MEASURE | CRITICAL | TYPE | TOLERANCE | XS | S | M | L | XL | XXL |
|---|-------------|---|----------|------|-----------|---------|---------|-----------|----------|----------|----------|
| Front Length from High Point Shoulder (HPS) | FRT LGT | Measure from HPS to bottom hem edge | false | Full | 1/4 in | -1/2 in | -1/2 in | 32 in | 3/4 in | 3/4 in | 3/4 in |
| Back Length From High Point Shoulder (HPS) | Oa9Edw | Measure the vertical length of the back bodice from HPS to Hem | true | Full | 0 in | -1/2 in | -1/2 in | 32 in | 3/4 in | 3/4 in | 3/4 in |
| Across shoulder | ACR SHLDR | Shoulder seam to shoulder Seam | true | Full | 1/4 in | -1/2 in | -1/2 in | 16 1/2 in | 5/8 in | 5/8 in | 5/8 in |
| Chest Circumference | CHT CIRC | Measure 1" below armhole - across edge to edge | true | Full | 1/2 in | -1 in | -1 in | 20 3/4 in | 1 1/4 in | 1 1/4 in | 1 1/4 in |
| HPS to waist: To measure Waist POM | 7erZ3z | | true | Full | 0 in | -1/2 in | -1/2 in | 18 in | 1/2 in | 1/2 in | 1/2 in |
| Waist Circumference | WST CIRC | Measure along waist, edge to edge | true | Full | 1/2 in | -1 in | -1 in | 22 1/2 in | 1 1/4 in | 1 1/4 in | 1/25 in |
| Sweep Circumference | SWP CIRC | Measure along bottom hem edge to edge | false | Full | 1/2 in | -1 in | -1 in | 26 in | 1 1/4 in | 1 1/4 in | 1 1/4 in |
| Sleeve Length | SLV LNT | Measure from shoulder seam to sleeve edge | false | Full | 1/4 in | -1/2 in | -1/2 in | 23 1/2 in | 1/2 in | 1/2 in | 1/2 in |
| Bicep Width | BICEP | 1" below armhole seam, measure perpendicularly to outer edge of sleeve | true | Half | 1/4 in | -1/4 in | -1/4 in | 8 in | 1/2 in | 1/2 in | 1/2 in |
| Elbow Width | ELBOW | Measure 8" below bottom armhole seam, then perpendicularly across sleeve | true | Half | 1/4 in | -1/4 in | -1/4 in | 7 in | 1/2 in | 1/2 in | 1/2 in |
| sleeve opening circ | SLV OPENING | Sleeve opening edge to edge | true | Half | 1/4 in | -1/8 in | -1/8 in | 6 in | 1/8 in | 1/8 in | 1/8 in |
| Shoulder Slope | SHLD SL | the angle of your shoulder from the base of the neck to the shoulder point | true | Half | 1/8 in | 0 in | 0 in | 1 5/8 in | 0 in | 0 in | 0 in |
| Collar Length | uqAAso | Measure the CF length of the collar | true | Full | 0 in | 0 in | 0 in | 25 in | 0 in | 0 in | 0 in |
| Lapel Width | vvNw72 | Measure from lapel point to collar connection point | true | Full | 1/4 in | 0 in | 0 in | 4 in | 0 in | 0 in | 0 in |
| Collar width | GXRQnl | measure from collar point to collar connection point at lapel | true | Full | 1/4 in | 0 in | 0 in | 4 1/4 in | 0 in | 0 in | 0 in |
| Back Yoke Height at CB | 0nh32x | Measure from CB neck to bottom of back yoke seam | true | Full | 1/4 in | 0 in | 0 in | 7 3/4 in | 0 in | 0 in | 0 in |
| Back yoke height at armhole | LjZP0y | Measure from LPS to bottom of back yoke seam at armhole | true | Full | 1/4 in | 0 in | 0 in | 3 1/2 in | 0 in | 0 in | 0 in |
| Pocket Opening | ywQxdv | From bottom of WB along SS | false | Full | 1/4 in | 0 in | 0 in | 6 1/2 in | 0 in | 0 in | 0 in |
| HPS to top of Pocket | fC6anZ | Measure from HPS to top of pocket opening | true | Full | 1/4 in | -1/2 in | -1/2 in | 21 in | 1/2 in | 1/2 in | 1/2 in |
| Side Seam to pocket | AnwXFv | Measure from side seam to edge of pocket opening | true | Full | 1/4 in | -1/4 in | -1/4 in | 1 3/4 in | 1/4 in | 1/4 in | 1/4 in |
| Collar Height at CB | j4W1nv | Measure from CB neck seam to edge of collar. | true | Full | 1/4 in | -1/4 in | -1/4 in | 6 in | 1/4 in | 1/4 in | 1/4 in |
| Across Front (MK) | 9oRnxs | Measure 5" below HPS, perpendicularly from armhole seam to armhole seam | true | Full | 1/4 in | -1/2 in | -1/2 in | 16 in | 5/8 in | 5/8 in | 5/8 in |
| Across Back (MK) | H8OWtV | Measure 5" below HPS, perpendicularly from armhole seam to armhole seam | true | Full | 1/4 in | -1/2 in | -1/2 in | 17 1/4 in | 5/8 in | 5/8 in | 5/8 in |
| Front Panel: Across front | reWptr | Measure 5" below HPS, perpendicularly from armhole seam to CF edge of panel opening | true | Full | 1/4 in | -1/2 in | -1/2 in | 11 in | 5/8 in | 5/8 in | 5/8 in |
| Front Panel: Chest Width | TZWoGD | Measure 1" below armhole seam to edge of panel opening | true | Full | 1/4 in | -1/2 in | -1/2 in | 14 1/2 in | 5/8 in | 5/8 in | 5/8 in |
| Front Panel: Waist width 18" below HPS | oO9U1R | | true | Full | 1/4 in | -1/2 in | -1/2 in | 16 1/2 in | 5/8 in | 5/8 in | 5/8 in |

Created with **backbone** © Academy of Art Page 18 of 26 Page 18 of 26



Size Specifications - Graded Rules

| Front Panel: Sweep Width | KJzvJw | At sweep: measure length from SS edge to CF edge of panel opening | true | Full | 1/4 in | -1/2 in | -1/2 in | 18 in | 5/8 in | 5/8 in | 5/8 in |
|--|--------|---|------|------|--------|---------|---------|-----------|--------|--------|--------|
| Collar stand height at CB | wAKbY | | true | Full | 1/8 in | 0 in | 0 in | 2 in | 0 in | 0 in | 0 in |
| Back Neck Facing Height | NaCfTg | Measure from CB neck, to edge of back neck facing | true | Full | 1/4 in | -1/4 in | -1/4 in | 3 1/2 in | 1/4 in | 1/4 in | 1/4 in |
| Front diagonal seam location: At side seam | MfpeYv | Measure from bottom of armhole seam to top of diagonal seam along side seam | true | Full | 1/4 in | -1/2 in | -1/2 in | 9 in | 5/8 in | 5/8 in | 1/2 in |
| armhole depth | x7a2Rl | measure from HPS to chest line | true | Full | 1/4 in | -1/4 in | -1/4 in | 10 3/4 in | 3/8 in | 3/8 in | 3/8 in |
| Break Point | QmtCKR | Measure from HPS to lapel break point | true | Full | 1/4 in | -1/2 in | -1/2 in | 18 in | 1/2 in | 1/2 in | 1/2 in |

Page 19 of 26 Created with backbone © Academy of Art



Size Specifications - Graded Measurements

Sample Size: M POINT OF MEASURE

| POINT OF MEASURE | CODE | HOW TO MEASURE | CRITICAL | TYPE | TOLERANCE | XS | S | M | L | XL | XXL |
|---|-------------|--|----------|------|-----------|-----------|-----------|-----------|-----------|-----------|------------|
| Front Length from High Point Shoulder (HPS) | FRT LGT | Measure from HPS to bottom hem edge | false | Full | 1/4 in | 31 in | 31 1/2 in | 32 in | 32 3/4 in | 33 1/2 in | 34 1/4 in |
| Back Length From High Point Shoulder (HPS) | Oa9Edw | Measure the vertical length of the back bodice from HPS to Hem | true | Full | 0 in | 31 in | 31 1/2 in | 32 in | 32 3/4 in | 33 1/2 in | 34 1/4 in |
| Across shoulder | ACR SHLDR | Shoulder seam to shoulder Seam | true | Full | 1/4 in | 15 1/2 in | 16 in | 16 1/2 in | 17 1/8 in | 17 3/4 in | 18 3/4 in |
| Chest Circumference | CHT CIRC | Measure 1" below armhole - across edge to edge | true | Full | 1/2 in | 18 3/4 in | 19 3/4 in | 20 3/4 in | 22 in | 23 1/4 in | 24 1/2 in |
| HPS to waist: To measure Waist POM | 7erZ3z | | true | Full | 0 in | 17 in | 17 1/2 in | 18 in | 18 1/2 in | 19 in | 19 1/2 in |
| Waist Circumference | WST CIRC | Measure along waist, edge to edge | true | Full | 1/2 in | 20 1/2 in | 21 1/2 in | 22 1/2 in | 23 3/4 in | 25 in | 25 1/25 in |
| Sweep Circumference | SWP CIRC | Measure along bottom hem edge to edge | false | Full | 1/2 in | 24 in | 25 in | 26 in | 27 1/4 in | 28 1/2 in | 29 3/4 in |
| Sleeve Length | SLV LNT | Measure from shoulder seam to sleeve edge | false | Full | 1/4 in | 22 1/2 in | 23 in | 23 1/2 in | 24 in | 24 1/2 in | 25 in |
| Bicep Width | BICEP | 1" below armhole seam, measure perpendicularly to outer edge of sleeve | true | Half | 1/4 in | 7 1/2 in | 7 3/4 in | 8 in | 8 1/2 in | 9 in | 9 1/2 in |
| Elbow Width | ELBOW | Measure 8" below bottom armhole seam, then perpendicularly across sleeve | true | Half | 1/4 in | 6 1/2 in | 6 3/4 in | 7 in | 7 1/2 in | 8 in | 8 1/2 in |
| sleeve opening circ | SLV OPENING | Sleeve opening edge to edge | true | Half | 1/4 in | 5 3/4 in | 5 7/8 in | 6 in | 6 1/8 in | 6 1/4 in | 6 3/8 in |
| Shoulder Slope | SHLDSL | the angle of your shoulder from the base of the neck to the shoulder point | true | Half | 1/8 in | 1 5/8 in | 1 5/8 in | 1 5/8 in | 1 5/8 in | 1 5/8 in | 1 5/8 in |
| Collar Length | uqAAso | Measure the CF length of the collar | true | Full | 0 in | 25 in | 25 in | 25 in | 25 in | 25 in | 25 in |
| Lapel Width | vvNw72 | Measure from lapel point to collar connection point | true | Full | 1/4 in | 4 in | 4 in | 4 in | 4 in | 4 in | 4 in |
| Collar width | GXRQnI | measure from collar point to collar connection point at lapel | true | Full | 1/4 in | 4 1/4 in | 4 1/4 in | 4 1/4 in | 4 1/4 in | 4 1/4 in | 4 1/4 in |
| Back Yoke Height at CB | 0nh32x | Measure from CB neck to bottom of back yoke seam | true | Full | 1/4 in | 7 3/4 in | 7 3/4 in | 7 3/4 in | 7 3/4 in | 7 3/4 in | 7 3/4 in |
| Back yoke height at armhole | LjZP0y | Measure from LPS to bottom of back yoke seam at armhole | true | Full | 1/4 in | 3 1/2 in | 3 1/2 in | 3 1/2 in | 3 1/2 in | 3 1/2 in | 3 1/2 in |
| Pocket Opening | y₩Qxdv | From bottom of WB along SS | false | Full | 1/4 in | 6 1/2 in | 6 1/2 in | 6 1/2 in | 6 1/2 in | 6 1/2 in | 6 1/2 in |
| HPS to top of Pocket | fC6anZ | Measure from HPS to top of pocket opening | true | Full | 1/4 in | 20 in | 20 1/2 in | 21 in | 21 1/2 in | 22 in | 22 1/2 in |
| Side Seam to pocket | AnwXFv | Measure from side seam to edge of pocket opening | true | Full | 1/4 in | 1 1/4 in | 1 1/2 in | 1 3/4 in | 2 in | 2 1/4 in | 2 1/2 in |
| Collar Height at CB | j4W1nv | Measure from CB neck seam to edge of collar. | true | Full | 1/4 in | 5 1/2 in | 5 3/4 in | 6 in | 6 1/4 in | 6 1/2 in | 6 3/4 in |
| Across Front (MK) | 9oRnxs | Measure 5" below HPS, perpendicularly from armhole seam to armhole seam | true | Full | 1/4 in | 15 in | 15 1/2 in | 16 in | 16 5/8 in | 17 1/4 in | 17 7/8 in |
| Across Back (MK) | H8OWrV | Measure 5" below HPS, perpendicularly from armhole seam to armhole seam | true | Full | 1/4 in | 16 1/4 in | 16 3/4 in | 17 1/4 in | 17 7/8 in | 18 1/2 in | 19 1/8 in |
| Front Panel: Across front | reWptr | Measure 5" below HPS, perpendicularly from armhole seam to CF edge of panel opening | true | Full | 1/4 in | 10 in | 10 1/2 in | 11 in | 11 5/8 in | 12 1/4 in | 12 7/8 in |

Page 20 of 26 Created with backbone © Academy of Art



Size Specifications - Graded Measurements

| Front Panel: Chest Width | TZWoGD | Measure 1" below armhole seam to edge of panel opening | true | Full | 1/4 in | 13 1/2 in | 14 in | 14 1/2 in | 15 1/8 in | 15 3/4 in | 16 3/8 in |
|--|--------|---|------|------|--------|-----------|-----------|-----------|-----------|-----------|-----------|
| Front Panel: Waist width 18" below HPS | oO9U1R | | true | Full | 1/4 in | 15 1/2 in | 16 in | 16 1/2 in | 17 1/8 in | 17 3/4 in | 18 3/8 in |
| Front Panel: Sweep Width | KJzvJw | At sweep: measure length from SS edge to CF edge of panel opening | true | Full | 1/4 in | 17 in | 17 1/2 in | 18 in | 18 5/8 in | 19 1/4 in | 19 7/8 in |
| Collar stand height at CB | vvAKbY | | true | Full | 1/8 in | 2 in | 2 in | 2 in | 2 in | 2 in | 2 in |
| Back Neck Facing Height | NaCfTg | Measure from CB neck, to edge of back neck facing | true | Full | 1/4 in | 3 in | 3 1/4 in | 3 1/2 in | 3 3/4 in | 4 in | 4 1/4 in |
| Front diagonal seam location: At side seam | MfpeYv | Measure from bottom of armhole seam to top of diagonal seam along side seam | true | Full | 1/4 in | 8 in | 8 1/2 in | 9 in | 9 5/8 in | 10 1/4 in | 10 3/4 in |
| armhole depth | x7a2Rl | measure from HPS to chest line | true | Full | 1/4 in | 10 1/4 in | 10 1/2 in | 10 3/4 in | 11 1/8 in | 11 1/2 in | 11 7/8 in |
| Break Point | QmtCKR | Measure from HPS to lapel break point | true | Full | 1/4 in | 17 in | 17 1/2 in | 18 in | 18 1/2 in | 19 in | 19 1/2 in |



Images / Sample Photos



Parkwide_3-1

Created with **backbone**Created with **backbone**Create

BUSY PLACE COLLECTION LOOKBOOK

MKING Sonoma Jumpsuit - Style #S3l7s SH683 Computerized Product Design , Dresses



MKING Sonoma Jumpsuit

Style No. Division FSH683 Computerized Product Design Category Dresses ∟ -Sample size Size Scale XS S M L XL XXL In Development Style Status Size Range XS-XL Viscose/Linen Slub Weave Main Fabric Factory The Evans Group COO USA Created by/Author 04-19-2022 MARTHA KING

mking29@art.edu

MKING Sonoma Jumpsuit

Name



BOM > Set 1 of 1

| | COMPONENT | QΤΥ | PLACEMENT | NOTES | SUPPLIER | DUSTY PINK CODE: 14-1316 INT CODE: MK-03 EXT CODE: ROSEWATER | F22 TURMERIC CODE: 15-0954 TCX INT CODE: MK-018 |
|---|---|-----------|--|-------|--------------------|--|---|
| | FA | BRICS | | | | | |
| 1 | MKING Harper Viscose Linen Slub Weave CODE: GFL_HARPER Fabric width: 48" Status: In Development Country of Origin: USA Content: 85% Viscose 15% Linen MOQ: 200 Sample MOQ: 10 Production MOQ: 200 | 2.25 /yd | All outer panels. Front Bodice Facing | | Factory Sourced | Var. Code: HARPER_TURMERIC Dusty Coral Custom Code: 15- 1322 TCX Ext. Code: TWZY Dusty Coral Price: \$8.45 | Var. Code: HARPER_TURMERIC F22 Turmeric Custom Code: 15- 0954 TCX Int. Code: MK-018 Price: \$8.45 |
| 2 | MKING Medium Weight Interfacing CODE: MKING#15 Fabric width: 60" Status: In Development Content: 100% Polyester Country of Origin: USA Production MOQ: N/A Production LT: N/A Status Remarks: Factory Sourced MOQ: 50 Leadtime: 2-3 Weeks | 0.25 /yd | Bodice Facing | | | - Bright White Custom Code: 11- 0601 BW Price: \$0.60 | Bright White Custom Code: 11- 0601 BW Price: \$0.60 |
| | T | RIMS | | | | | |
| | Fty Supply Thread | | | | | | - |
| 3 | CODE: pbAbhW Status: Approved Status Remarks: Approved Sample MOQ: 300 Sample LT: 30 days Production MOQ: 1000 Production LT: 60 days | 10 /yd | All SEams | | | Dusty Pink Custom Code: 14- 1316 Int. Code: MK-03 Ext. Code: Rosewater | F22 Turmeric Custom Code: 15- 0954 TCX Int. Code: MK-018 Price: \$0.00 |
| | | | | | | Price: \$0.00 | |
| 4 | MKING Elastic Thread For Smocking CODE: MKING_ELSTHREAD Status: In Development Country of Origin: USA Content: Rubber, Polyester MOQ: 1640 yards | | At smocked waistband | | | Bright White Custom Code: 11- 0601 TPG Int. Code: AS#10 | Bright White Custom Code: 11- 0601 TPG Int. Code: AS#10 |
| | | | | | | Price: \$0.01 | Price: \$0.01 |
| 5 | MKING Corozo Nut Button CODE: MKING#32 Status: In Development Country of Origin: USA Content: Corozo Nut MOQ: 144 Leadtime: 2-4 Weeks Status Remarks: Factory Sourced | 9 /Pieces | Center Front Placket | | | F22 Alabaster Custom Code: 11- 0608 TCX Int. Code: Mk-015 Size: 18L Price: \$0.12 | F22 Alabaster Custom Code: 11- 0608 TCX Int. Code: Mk-015 Size: 18I. Price: \$0.12 |
| | PAC | KAGING | | | | | |
| 6 | MKING Hand Tad CODE: MKING#14 Status: In Development Content: Paper Country of Origin: USA Production MOQ: N/A Production LT: N/A Status Remarks: Factory Sourced MOQ: 1000 Leadtime: 2-4 Weeks | 1/Pieces | pinned to wearers left armpit. | | | - MKING Hang Tag- MKING#14 n/a | MKING Hang Tag- MKING#14 n/a |
| 7 | MKING Garment Tag CODE: fgtlA | 1 | Center back neck, interior, behind brand tag | | | Price: \$0.5 - MKING Garment Tag- fgt1A n/a | Price: \$0.5 - MKING Garment Tag- fgt1A n/a |
| | | | | | | Price: \$0.50 | Price: \$0.50 |
| 8 | MKING Garment Brand Tag CODE: MKING#11 Status: In Development Content: 100% Cotton Country of Origin: USA Production MOQ: N/A Production LT: N/A Status Remarks: Factory Sourced MOQ: 1000 Leadtime: 2-4 Weeks | 1 /Pieces | Center back neck, interior | | | - MKING Garment Brand Tag- MKING#11 n/a | - MKING Garment Brand Tag- MKING#11 n/a |
| | | | | | | Price: \$0.5 | Price: \$0.5 |
| | Components 8 | | | | | Total \$21.74 | Total \$21.74 |

Colorways



Images / Sample Photos



Dusty Pink
 Custom Code: 14-1316
 Int Code: MK-03
 Ext Code: Rosewater
 Sonoma Gelato-1



F22 Turmeric
Custom Code: 15-0954 TCX
Int Code: MK-018
SONOMA CITRUS-1



Sonoma_8-1



Sonoma_5-1

Created with backbone © Academy of Art Created with backbone © Academy of Art Page 10 of 16

-- D8--

POMS FRONT





D1 FRONT BODICE LENGTH

D2 NECK WIDTH

D3 FRONT NECK DROP

D4 SMOCKED WAISTBAND HEIGHT AT CF

D5 WAIST WIDTH (RELAXED)

D6 FRONT RISE

D7 Inseam Length

D8 THIGH WIDTH

D9 KNEE WIDTH D10 LEG OPENING

SLEEVE OPENING

D12 ACROSS FRONT (WOMEN)

D13 CHEST WIDTH

D14 POCKET OPENING WIDTH

D15 POCKET DISTANCE FROM SS



Images / Construction



D1 BACK NECK DROP

D2 BACK YOKE HEIGHT FROM HPS

D3 BACK BODICE LENGTH

D4 ACROSS BACK (WOMEN)

D5 SLEEVE LENGTH

D6 HIGH HIP (3" BELOW WAIST)

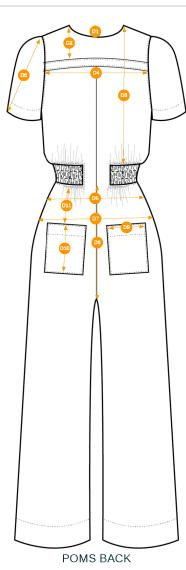
D7 LOW HIP (6" BELOW WAIST)

D8 BACK RISE

D9 BACK POCKET WIDTH

D10 BACK POCKET LENGTH

BACK POCKET DISTANCE FROM WAIST



Created with backbone © Academy of Art Page 6 of 16 Created with backbone © Academy of Art Page 7 of 16

Images / Construction



A1 SMOCKED INSET WAISTBAND WITH ELASTIC CORD

A2 FRONT PLACKET AND FACING

A3 FRONT YOKE

A4 TRIM INSET

A5 SLASH POCKETS

Construction Details (7)

C1 Bendback Hem Single Needle Topstitch

C2 Bendback Hem Single Needle Topstitch

C3 Superimposed Seam with Single Needle Topstitch

C4 Superimposed Seam with Single Needle Topstitch

C5 Superimposed Seam with Single Needle Topstitch

C6 Superimposed Seam with Single Needle Topstitch

Side seam: please topstitch over seam allowance from waist to low hip



Images / Construction



A1 BACK YOKE

A2 BACK TRIM INSET DETAIL

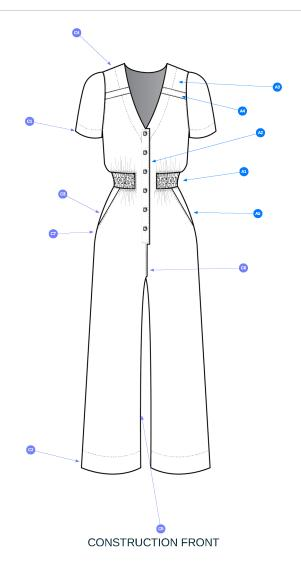
A3 SMOCKED INSET WAISTBAND

Construction Details (2)

C1 Superimposed Seam with Single Needle Topstitch

2 Fold Bendback Hem with Single Needle Topstitch





C1_ CONSTRUCTION BACK

Page 9 of 16 Created with backbone © Academy of Art Page 8 of 16 Created with backbone © Academy of Art



Size Specifications - Graded Rules

Sample Size: L

| MACK BODICE LENGTH 276 MACK BURNER FROM NPS TO TOP OF Mack BODICE LENGTH 274 16 34 in 172 in 18 34 | POINT OF MEASURE | CODE | HOW TO MEASURE | CRITICAL | TYPE | TOLERANCE | xs | s | М | L | XL | XXL |
|--|--------------------------------|-----------|--|----------|------|-----------|---------|---------|-----------|-----------|----------|----------|
| MASSINGE FROM POTOM ACRES HOLDER FROM PO | FRONT BODICE LENGTH | pYqAW2 | | true | Full | 1/4 in | -1/4 in | -1/4 in | -1/2 in | 17 1/2 in | 1/2 in | 5/8 in |
| CHEST WIDTH | BACK BODICE LENGTH | xrfo3y | | true | Full | 1/4 in | -1/4 in | -1/4 in | -1/2 in | 16 3/4 in | 1/2 in | 5/8 in |
| ARMHOLE SEAM LTO R MEASURES TRONT (WOMEN) ARMHOLE SEAM TO ARMHOLE SEAM ARCHOSS BACK (WOMEN) RESURE FROM HTS TO ARMHOLE SEAM TO ARMHOLE SEAM ARCHOSS BACK (WOMEN) RESURE FROM HTS TO ARMHOLE SEAM TO ARMHOLE SEAM ARCHOSS BACK (WOMEN) RESURE FROM HTS TO ARMHOLE SEAM TO ARMHOLE SEAM ARCHOSS BACK (WOMEN) RESURE FROM HTS TO ARMHOLE SEAM TO ARMHOLE SEAM ARCHOSS BACK (WOMEN) RESURE FROM HTS TO ARMHOLE SEAM TO ARMHOLE SEAM ARCHOSS BACK (WOMEN) RESURE FROM HTS TO ARCHOSS TO OUTER MAN HTS TO SELEVE ENGRE HTS TO OUTER MASSIVE TREATMENT OF PSILEVE TO SELEVE SEAM MEASURE TO SELEVE SEAM TO SELEVE | Across shoulder | ACR SHLDR | Shoulder seam to shoulder Seam | true | Full | 1/4 in | -1/2 in | -1/2 in | -5/8 in | 15 in | 5/8 in | 3/4 in |
| ACROSS BACK (WOMEN) TREBUT SEAM ARMHOLE SEAM TO ARMHOLE SEAM TO BE SEAM TO SEAM TO BE S | CHEST WIDTH | yq6Pbw | | true | Full | 1/4 in | -1 in | -1 in | -1 1/4 in | 20 1/4 in | 1 1/4 in | 1 3/8 in |
| ARMHOLE SEAM TO ARMHOLE SEAM ARMHOLE SEAM ARMHOLE SEAM TO ARMHOLE SEAM ARMHOLE SEAM ARMHOLE SEAM TO ARMHOLE SEAM ARMHOLE SEAM TO ARMHOLE SEAM ARMHOLE SEAM ARMHOLE SEAM TO SEAM ARMHOLE SEAM TO ARMHOLE Full 1/4 in -3/8 in -3/8 in -1/2 in -1/2 i | ACROSS FRONT (WOMEN) | 7lKBur | ARMHOLE SEAM TO ARMHOLE | true | Full | 1/4 in | -1/2 in | -1/2 in | -5/8 in | 12 1/8 in | 5/8 in | 3/4 in |
| ARMHOLE DEPTH GTBSK6 STRAIGHT LINE ACROSS BOTTOM ARMHOLE SLEEVE LENGTH tin)Fi MEASURE FROM TOP OF SLEEVE TO SLEEVE OPENING ALONG OUTER MOST EDGE OPENING ACROSS TO FOLDED EDGE MEASURE 7 BELOW BOTTOM ARMHOLE SEAM ACROSS TO FOLDED EDGE SLEEVE OPENING LIGCAD MEASURE 7 BELOW BOTTOM ARMHOLE SEAM ACROSS TO FOLDED EDGE SLEEVE OPENING LIGCAD MEASURE 7 BELOW BOTTOM ARMHOLE SEAM ACROSS TO FOLDED EDGE True Full 1/4 in -1/4 in | ACROSS BACK (WOMEN) | KQu6Sm | ARMHOLE SEAM TO ARMHOLE | true | Full | 1/4 in | -1/2 in | -1/2 in | -5/8 in | 13 5/8 in | 5/8 in | 3/4 in |
| SLEEVE LENGTH 11/4 17/2 17/2 11/4 11/2 17/2 11/2 | ARMHOLE DEPTH | GTB5K6 | STRAIGHT LINE ACROSS | true | Full | 1/4 in | -3/8 in | -3/8 in | -1/2 in | 9 1/2 in | 1/2 in | 5/8 in |
| BICEP WIDTH Sg60GK ARMHOLE SEAM ACROSS TO Full 1/4 in -1/4 in | SLEEVE LENGTH | tiNjFi | TO SLEEVE OPENING ALONG | true | Full | 1/4 in | -3/8 in | -3/8 in | -1/2 in | 8 1/2 in | 1/2 in | 1/2 in |
| SELECTO OPENING EDGE UIU | BICEP WIDTH | 6g60GK | ARMHOLE SEAM ACROSS TO | true | Full | 1/4 in | -1/4 in | -1/4 in | -3/8 in | 7 3/4 in | 3/8 in | 1/2 in |
| WAIST WIDTH (RELAXED) L350PR WITH ELASTIC RELAXED, MEASURE FROM BOTTOM EDGE OF WAIST FROM SIDE SEAM TO SIDE | SLEEVE OPENING | LuGCAb | | true | Full | 1/4 in | -1/4 in | -1/4 in | -3/8 in | 7 1/2 in | 3/8 in | 1/2 in |
| WAIST WIDTH (RELAXED) L350PR MEASURE FROM BOTTOM EDGE OF WAIST FROM SIDE SEAM TO MEASURE FROM SIDE SEAM TO MEASURE MEASURE FROM SIDE SEAM TO MEASURE MEASURE FROM SIDE SEAM TO MEASURE FROM SIDE SEAM TO MEASURE MEASURE MEASURE FROM SIDE SEAM TO MEASURE SIDE SEAM TO MEASURE FROM SIDE SEAM | SMOCKED WAISTBAND HEIGHT AT CF | Trj00v | MEASURE HEIGHT OF WB AT CF | true | Full | 1/4 in | 0 in | -1/4 in | 0 in | 3 in | 0 in | 1/4 in |
| WAIST WIDTH (STRETCHED) 8rAOcw MEASURE FROM SIDE SEAM TO SIDE SEAM TO SIDE SEAM. true Full 1/4 in -1 in< | WAIST WIDTH (RELAXED) | L35oPR | MEASURE FROM BOTTOM EDGE OF WAIST FROM SIDE SEAM TO | true | Full | 1/2 in | -1 in | -1 in | -1 1/4 in | 15 3/4 in | 1 1/4 in | 1 3/8 in |
| BACK RISE QtVffik true Full 1/4 in -3/8 in -3/8 in -1/2 in 16 3/4 in 1/2 in 5/8 in THIGH WIDTH h5Csd9 MEASURE 1" BELOW CROTCH SEAM, ACROSS TO OUTSEAM True Full 1/4 in -3/8 in -3/8 in -1/2 in 15 3/8 in 1/2 in 5/8 in KNEE WIDTH 7sy7Dr MEASURE 14" BELOW CROTCH SEAM, ACROSS TO OUTSEAM True Full 1/4 in -3/8 in -3/8 in -1/2 in 14 1/4 in 1/2 in 5/8 in LEG OPENING EY1HLU MEASURE ALONG LEG OPENING True Full 1/4 in -3/8 in -3/8 in -1/2 in 15 in 1/2 in 5/8 in LIGHTHIP (3" BELOW WAIST) MJKOGT MEASURE 3" BELOW WB AT CF True Full 1/4 in -1 in -1 in -1 in -1 in -1 1/4 in 22 in 11/4 in 1/8 in | WAIST WIDTH (STRETCHED) | 8rAOcw | MEASURE FROM SIDE SEAM TO | true | Full | 1/4 in | -1 in | -1 in | -1 1/4 in | 21 in | 1 1/4 in | 1 3/8 in |
| THIGH WDTH h5Csd9 MEASURE 1" BELOW CROTCH SEAM, ACROSS TO OUTSEAM KNEE WIDTH 7sY7Dr MEASURE 14" BELOW CROTCH SEAM, ACROSS TO OUTSEAM LEG OPENING eY1HLU MEASURE ALONG LEG OPENING EDGE HIGH HIP (3" BELOW WAIST) mJKOgt MEASURE 3" BELOW WB AT CF true Full 1/4 in -3/8 in -1/2 in -1/2 in 15/8 in -1/2 in 5/8 in -1/2 in 5/8 in -1/2 in 15/8 in -1/2 in 15 | FRONT RISE | qkJfyd | | true | Full | 1/2 in | -3/8 in | -3/8 in | -1/2 in | 13 1/2 in | 1/2 in | 5/8 in |
| SEAM, ACROSS TO OUTSEAM True Full 1/4 in -3/8 in -1/2 in 15/38 in 1/2 in 5/8 in | BACK RISE | QtWftk | | true | Full | 1/4 in | -3/8 in | -3/8 in | -1/2 in | 16 3/4 in | 1/2 in | 5/8 in |
| SEAM, ACROSS TO OUTSEAM Utule Full D4 iii -3/8 iii -1/2 iii 14 D4 iii D2 iii 5/8 iii | THIGH WIDTH | h5Csd9 | | true | Full | 1/4 in | -3/8 in | -3/8 in | -1/2 in | 15 3/8 in | 1/2 in | 5/8 in |
| EDGE True Full 1/4 in -3/8 in -3/8 in -1/2 in 15 in 1/2 in 5/8 in -1/2 in 15 in 1/2 in 5/8 in -1/2 in 1/4 in 1/4 in -1/2 in -1/2 in 1/4 in -1/2 in 1/4 in -1/2 in | KNEE WIDTH | 7sY7Dr | | true | Full | 1/4 in | -3/8 in | -3/8 in | -1/2 in | 14 1/4 in | 1/2 in | 5/8 in |
| HIGH HIP (3" BELOW WAIST) mJkOGt MEASURE 3" BELOW WB AT CF true Full 1/4 in -1 in -1 in -1 1/4 in 22 in 11/4 in 1.3/8 | LEG OPENING | eY1HLU | | true | Full | 1/4 in | -3/8 in | -3/8 in | -1/2 in | 15 in | 1/2 in | 5/8 in |
| AND SIDE SEAMS. | HIGH HIP (3" BELOW WAIST) | mJkOGt | MEASURE 3" BELOW WB AT CF | true | Full | 1/4 in | -1 in | -1 in | -1 1/4 in | 22 in | 1 1/4 in | 1 3/8 in |
| LOW HIP (6" BELOW WAIST) sMDiK1 3 POINT MEASUREMENT. MEASURE 6" BELOW WB AT CF AND SIDE SEAMS. true Full 1/4 in -1 in -1 in -1 in -1 in 24 in 11/4 in 13/8 | LOW HIP (6" BELOW WAIST) | sMDiK1 | MEASURE 6" BELOW WB AT CF | true | Full | 1/4 in | -1 in | -1 in | -1 1/4 in | 24 in | 1 1/4 in | 1 3/8 in |
| FRONT YOKE HEIGHT FROM HPS gWGnoE MEASURE FROM HPS TO BOTTOM EDGE OF FRONT YOKE Full 1/4 in -1/8 in -1/8 in -1/4 in 4 in 1/4 in 3/8 in | FRONT YOKE HEIGHT FROM HPS | gWGnoE | | true | Full | 1/4 in | -1/8 in | -1/8 in | -1/4 in | 4 in | 1/4 in | 3/8 in |
| BACK YOKE HEIGHT FROM HPS Xz 0sJg MEASURE FROM HPS TO BOTTOM EDGE OF BACK YOKE true Full 1/4 in -1/8 in -1/8 in -1/4 in 4 1/2 in 1/4 in 3/8 in | BACK YOKE HEIGHT FROM HPS | Xz0sJg | | true | Full | 1/4 in | -1/8 in | -1/8 in | -1/4 in | 4 1/2 in | 1/4 in | 3/8 in |
| POCKET OPENING WIDTH g10jWQ MEASURE ALONG THE POCKET OPENING EDGE true Full 1/4 in -1/8 in -1/8 in -1/4 in 6 in 1/4 in 3/8 in | POCKET OPENING WIDTH | g10jWQ | | true | Full | 1/4 in | -1/8 in | -1/8 in | -1/4 in | 6 in | 1/4 in | 3/8 in |

Created with **backbone** © Academy of Art Page 11 of 16



Size Specifications - Graded Rules

| POCKET DISTANCE FROM SS | 9mPVui | AT WB EDGE, MEASURE FROM SS TO TOP CORNER OF POCKET | true | Full | 1/4 in | -1/8 in | -1/8 in | -1/4 in | 1 1/2 in | 1/4 in | 3/8 in |
|---------------------------------|----------|--|-------|------|----------|---------|---------|---------|-----------|--------|--------|
| POCKET WIDTH | V4wUQy | MEASURE AT WIDEST POINT OF POCKET | true | Full | 1 2/5 in | -1/8 in | -1/8 in | -1/4 in | 6 1/4 in | 1/4 in | 3/8 in |
| POCKET LENGTH | D70oVI | MEASURE AT LONGEST POINT OF POCKET | true | Full | 1/4 in | 0 in | -1/8 in | -1/4 in | 10 1/2 in | 1/4 in | 3/8 in |
| NECK WIDTH | ds3pGl | MEASURE FROM HPS TO HPS ACROSS NECK OPENING | true | Full | 1/4 in | -1/8 in | -1/8 in | -1/4 in | 7 1/2 in | 1/4 in | 3/8 in |
| FRONT NECK DROP | CekGqf | | true | Full | 1/4 in | -1/8 in | -1/8 in | -1/4 in | 10 1/2 in | 1/4 in | 3/8 in |
| BACK NECK DROP | SFyVzs | | true | Full | 1/4 in | 0 in | 0 in | 0 in | 3/4 in | 0 in | 0 in |
| Inseam Length | INSM LGT | Measure from crotch seam to bottom leg hem | false | Full | 1/4 in | -1/4 in | -1/4 in | -1/4 in | 29 in | 1/4 in | 1/4 in |
| BACK POCKET WIDTH | GOsMaX | MEASURE ALONG TOP EDGE OF BACK POCKET | true | Full | 1/4 in | -1/8 in | -1/8 in | -1/4 in | 5 3/4 in | 1/4 in | 1/4 in |
| BACK POCKET LENGTH | wzgCrc | MEASURE LENGTH AT CENTER OF POCKET | true | Full | 1/4 in | -1/8 in | -1/8 in | -1/4 in | 6 1/4 in | 1/4 in | 1/4 in |
| BACK POCKET DISTANCE FROM WAIST | U7WHNK | MEASURE FROM TOP CENTER OF POCKET EDGE TO WAIST SEAM | true | Full | 1/4 in | -1/8 in | -1/8 in | -1/4 in | 3 in | 1/4 in | 1/4 in |
| BACK POCKET DISTANCE FROM CB | E4vU3Q | AT TOP EDGE OF POCKET, MEASURE FROM EDGE TO CENTER BACK SEAM | true | Full | 1/4 in | -1/8 in | -1/8 in | -1/4 in | 3 in | 1/4 in | 1/4 in |

Created with **backbone** © Academy of Art Page 12 of 16



Size Specifications - Graded Measurements

Sample Size: L

| POINT OF MEASURE | CODE | HOW TO MEASURE | CRITICAL | TYPE | TOLERANCE | XS | s | М | L | XL | XXL |
|--------------------------------|-----------|--|----------|------|-----------|-----------|-----------|-----------|-----------|-----------|-----------|
| FRONT BODICE LENGTH | pYqAW2 | MEASURE FROM HPS TO TOP OF WAIST SEAM | true | Full | 1/4 in | 16 1/2 in | 16 3/4 in | 17 in | 17 1/2 in | 18 in | 18 5/8 in |
| BACK BODICE LENGTH | xrfo3y | MEASURE FROM HPS TO TOP OF WAIST SEAM | true | Full | 1/4 in | 15 3/4 in | 16 in | 16 1/4 in | 16 3/4 in | 17 1/4 in | 17 7/8 in |
| Across shoulder | ACR SHLDR | Shoulder seam to shoulder Seam | true | Full | 1/4 in | 13 3/8 in | 13 7/8 in | 14 3/8 in | 15 in | 15 5/8 in | 16 3/8 in |
| CHEST WIDTH | yq6Pbw | MEASURE FROM BOTTOM ARMHOLE SEAM L TO R. | true | Full | 1/4 in | 17 in | 18 in | 19 in | 20 1/4 in | 21 1/2 in | 22 7/8 in |
| ACROSS FRONT (WOMEN) | 7lKBur | MEASURE 5" BELOW HPS FROM ARMHOLE SEAM TO ARMHOLE SEAM | true | Full | 1/4 in | 10 1/2 in | 11 in | 11 1/2 in | 12 1/8 in | 12 3/4 in | 13 1/2 in |
| ACROSS BACK (WOMEN) | KQu6Sm | MEASURE 5" BELOW HPS FROM ARMHOLE SEAM TO ARMHOLE SEAM | true | Full | 1/4 in | 12 in | 12 1/2 in | 13 in | 13 5/8 in | 14 1/4 in | 15 in |
| ARMHOLE DEPTH | GTB5K6 | MEASURE FROM HPS TO STRAIGHT LINE ACROSS BOTTOM ARMHOLE | true | Full | 1/4 in | 8 1/4 in | 8 5/8 in | 9 in | 9 1/2 in | 10 in | 10 5/8 in |
| SLEEVE LENGTH | tiNjFi | MEASURE FROM TOP OF SLEEVE TO SLEEVE OPENING ALONG OUTER MOST EDGE | true | Full | 1/4 in | 7 1/4 in | 7 5/8 in | 8 in | 8 1/2 in | 9 in | 9 1/2 in |
| BICEP WIDTH | 6g60GK | MEASURE 1" BELOW BOTTOM ARMHOLE SEAM ACROSS TO FOLDED EDGE | true | Full | 1/4 in | 6 7/8 in | 7 1/8 in | 7 3/8 in | 7 3/4 in | 8 1/8 in | 8 5/8 in |
| SLEEVE OPENING | LuGCAb | MEASURE ACROSS SLEEVE OPENING EDGE | true | Full | 1/4 in | 6 5/8 in | 6 7/8 in | 7 1/8 in | 7 1/2 in | 7 7/8 in | 8 3/8 in |
| SMOCKED WAISTBAND HEIGHT AT CF | Trj00v | MEASURE HEIGHT OF WB AT CF | true | Full | 1/4 in | 2 3/4 in | 2 3/4 in | 3 in | 3 in | 3 in | 3 1/4 in |
| WAIST WIDTH (RELAXED) | L35oPR | WITH ELASTIC RELAXED, MEASURE FROM BOTTOM EDGE OF WAIST FROM SIDE SEAM TO SIDE SEAM | true | Full | 1/2 in | 12 1/2 in | 13 1/2 in | 14 1/2 in | 15 3/4 in | 17 in | 18 3/8 in |
| WAIST WIDTH (STRETCHED) | 8rAOcw | WITH WAIST STRETCHED FULLY, MEASURE FROM SIDE SEAM TO SIDE SEAM. | true | Full | 1/4 in | 17 3/4 in | 18 3/4 in | 19 3/4 in | 21 in | 22 1/4 in | 23 5/8 in |
| FRONT RISE | qkJfyd | | true | Full | 1/2 in | 12 1/4 in | 12 5/8 in | 13 in | 13 1/2 in | 14 in | 14 5/8 in |
| BACK RISE | QtWftk | | true | Full | 1/4 in | 15 1/2 in | 15 7/8 in | 16 1/4 in | 16 3/4 in | 17 1/4 in | 17 7/8 in |
| THIGH WIDTH | h5Csd9 | MEASURE 1" BELOW CROTCH SEAM, ACROSS TO OUTSEAM | true | Full | 1/4 in | 14 1/8 in | 14 1/2 in | 14 7/8 in | 15 3/8 in | 15 7/8 in | 16 1/2 in |
| KNEE WIDTH | 7sY7Dr | MEASURE 14" BELOW CROTCH SEAM, ACROSS TO OUTSEAM | true | Full | 1/4 in | 13 in | 13 3/8 in | 13 3/4 in | 14 1/4 in | 14 3/4 in | 15 3/8 in |
| LEG OPENING | eY1HLU | MEASURE ALONG LEG OPENING EDGE | true | Full | 1/4 in | 13 3/4 in | 14 1/8 in | 14 1/2 in | 15 in | 15 1/2 in | 16 1/8 in |
| HIGH HIP (3" BELOW WAIST) | mJkOGt | 3 POINT MEASUREMENT. MEASURE 3" BELOW WB AT CF AND SIDE SEAMS. | true | Full | 1/4 in | 18 3/4 in | 19 3/4 in | 20 3/4 in | 22 in | 23 1/4 in | 24 5/8 in |
| LOW HIP (6" BELOW WAIST) | sMDiK1 | 3 POINT MEASUREMENT. MEASURE 6" BELOW WB AT CF AND SIDE SEAMS. | true | Full | 1/4 in | 20 3/4 in | 21 3/4 in | 22 3/4 in | 24 in | 25 1/4 in | 26 5/8 in |
| FRONT YOKE HEIGHT FROM HPS | gWGnoE | MEASURE FROM HPS TO BOTTOM EDGE OF FRONT YOKE | true | Full | 1/4 in | 3 1/2 in | 3 5/8 in | 3 3/4 in | 4 in | 4 1/4 in | 4 5/8 in |
| BACK YOKE HEIGHT FROM HPS | Xz0sJg | MEASURE FROM HPS TO BOTTOM EDGE OF BACK YOKE | true | Full | 1/4 in | 4 in | 4 1/8 in | 4 1/4 in | 4 1/2 in | 4 3/4 in | 5 1/8 in |

Created with backbone S Academy of Art Page 13 of 16



Size Specifications - Graded Measurements

| POCKET OPENING WIDTH | g10jWQ | MEASURE ALONG THE POCKET OPENING EDGE | true | Full | 1/4 in | 5 1/2 in | 5 5/8 in | 5 3/4 in | 6 in | 6 1/4 in | 6 5/8 in |
|---------------------------------|----------|--|-------|------|----------|-----------|-----------|-----------|-----------|-----------|-----------|
| POCKET DISTANCE FROM SS | 9mPVui | AT WB EDGE, MEASURE FROM SS TO TOP CORNER OF POCKET | true | Full | 1/4 in | 1 in | 1 1/8 in | 1 1/4 in | 1 1/2 in | 1 3/4 in | 2 1/8 in |
| POCKET WIDTH | V4wUQy | MEASURE AT WIDEST POINT OF POCKET | true | Full | 1 2/5 in | 5 3/4 in | 5 7/8 in | 6 in | 6 1/4 in | 6 1/2 in | 6 7/8 in |
| POCKET LENGTH | D70oVI | MEASURE AT LONGEST POINT OF POCKET | true | Full | 1/4 in | 10 1/8 in | 10 1/8 in | 10 1/4 in | 10 1/2 in | 10 3/4 in | 11 1/8 in |
| NECK WIDTH | ds3pGl | MEASURE FROM HPS TO HPS ACROSS NECK OPENING | true | Full | 1/4 in | 7 in | 7 1/8 in | 7 1/4 in | 7 1/2 in | 7 3/4 in | 8 1/8 in |
| FRONT NECK DROP | CekGqf | | true | Full | 1/4 in | 10 in | 10 1/8 in | 10 1/4 in | 10 1/2 in | 10 3/4 in | 11 1/8 in |
| BACK NECK DROP | SFyVzs | | true | Full | 1/4 in | 3/4 in | 3/4 in | 3/4 in | 3/4 in | 3/4 in | 3/4 in |
| Inseam Length | INSM LGT | Measure from crotch seam to bottom leg hem | false | Full | 1/4 in | 28 1/4 in | 28 1/2 in | 28 3/4 in | 29 in | 29 1/4 in | 29 1/2 in |
| BACK POCKET WIDTH | GOsMaX | MEASURE ALONG TOP EDGE OF BACK POCKET | true | Full | 1/4 in | 5 1/4 in | 5 3/8 in | 5 1/2 in | 5 3/4 in | 6 in | 6 1/4 in |
| BACK POCKET LENGTH | wzgCrc | MEASURE LENGTH AT CENTER OF POCKET | true | Full | 1/4 in | 5 3/4 in | 5 7/8 in | 6 in | 6 1/4 in | 6 1/2 in | 6 3/4 in |
| BACK POCKET DISTANCE FROM WAIST | U7WHNK | MEASURE FROM TOP CENTER OF POCKET EDGE TO WAIST SEAM | true | Full | 1/4 in | 2 1/2 in | 2 5/8 in | 2 3/4 in | 3 in | 3 1/4 in | 3 1/2 in |
| BACK POCKET DISTANCE FROM CB | E4vU3Q | AT TOP EDGE OF POCKET, MEASURE FROM EDGE TO CENTER BACK SEAM | true | Full | 1/4 in | 2 1/2 in | 2 5/8 in | 2 3/4 in | 3 in | 3 1/4 in | 3 1/2 in |

Created with **backbone** © Academy of Art Page 14 of 16

Summary

JECH PACK: JETON JEANS



MKING Fulton Jeans

Name MKING Fulton Jeans Style No. On1Mh Flared high waisted jeans Description Division FSH683 Computerized Product Design Category Bottoms Season Spring Year 2021 30 -Sample size Size Scale 26 27 28 29 30 31 32 33 34 35 36 37 38 In Development Style Status Missy 0-20 Size Range Main Fabric Striped Cotton Denim Factory The Evans Group USA COO Created by/Author 04-19-2022 MARTHA KING mking29@art.edu

MKING Fulton Jeans - Style #On1Mh
FSH683 Computerized Product Design , Bottoms, Spring, 2021

BOM > Set 1 of 1

| | COMPONENT | QTY | PLACEMENT | NOTES | SUPPLIER | BLUE FOG CODE: 15-4008 TCX INT CODE: MK-12 |
|---|---|---------------|-------------------------------------|-------|--------------------|---|
| | FABRICS | 3 | | | | |
| 1 | MKING Jacquard Denim CODE: PBD_JACQ_PATCH/JAC Fabric width: 58" Status: In Development Country of Origin: USA Content: 100% Cotton MOQ: 100 Sample MOQ: 1 Production MOQ: 100 | 2.5 /yd | all self | | Factory Sourced | - MKING Jacquard Denim- PBD_JACQ_PATCH/JAC n/a Price: \$5.85 |
| 2 | MKING Cone Denim CODE: PBD_CONE_J58293 Fabric width: 66" Status: In Development Country of Origin: USA Content: 95% Cotton, 4% Recycled PES, 1% Spandex MOQ: 100 Sample MOQ: 1 Production MOQ: 100 | 2.5 /yd | all self | | Factory Sourced | - |
| 3 | MKING Cotton Poplin CODE: MKING #5 Fabric width: 49" Status: In Development Content: 100% Cotton | 0.25 /yd | Pocket Bag and lining | | | Custom Code: 11-1001 Int. Code: MK-02 Ext. Code: Alabaster Weight: 100gsm Price: \$5.00 |
| | TRIMS | | | | | |
| 4 | Fty Supply Thread CODE: pbAbhW Status: Approved Status Remarks: Approved Sample MOQ: 300 Sample LT: 30 days Production MOQ: 1000 Production LT: 60 days | 5 <i>l</i> yd | all seams and topstitching | | | F22 Turmeric Custom Code: 15-0954 TCX Int. Code: MK-018 Price: \$0.00 |
| 5 | MKING Brass Denim Rivets (JM Buttons) CODE: gnslW MOQ: 3000 Sample MOQ: 144 Status: In Development | 4 /Pieces | At corners of front pockets | | | Amber Gold Custom Code: 16-1139 TCX Ext. Code: EO-Gold Price: \$0.01 |
| 6 | MKING Denim Tack Button (JM Buttons) CODE: Li5ya MOQ: 3000 Sample MOQ: 144 | 1 /Pieces | CF button closure | | | Amber Gold Custom Code: 16-1139 TCX Ext. Code: EO-Gold Price: \$0.05 |
| 7 | MKING Metal Closed Bottom Zipper CODE: MKING#17 Status: In Development Content: Metal Country of Origin: USA Production MOQ: N/A Production LT: N/A Status Remarks: Factory Sourced MOQ: 10 Leadtime: 1-2 Weeks | 1 /Pieces | CF fly | | | Midnight Custom Code: 19-3917 Int. Code: MK-01 Ext. Code: Midnight Length: 6indh Size: #3 Price: \$0.74 |
| | PACKAGIN | NG | | | | |
| 8 | MKING Pants Tag CODE: MKING#22 Status: In Development Country of Origin: USA Content: 100% Paper Status Remarks: Factory Sourced MOQ: 1000 Leadtime: 2-3 Weeks | 1 /Pieces | baste stitch to left back waistband | | | - MKING Pants Tag- MKING#22 n/a Price: \$0.5 |

MI FSI

MKING Fulton Jeans - Style #On1Mh FSH683 Computerized Product Design , Bottoms, Spring, 2021 BOM > Set 1 of 1

BLUE FOG COMPONENT QTY PLACEMENT SUPPLIER CODE: 15-4008 TCX INT CODE: MKING Garment Brand Tag Status: In Development Content: 100% Cotton Country of Origin: USA Production MOQ: N/A Production LT: N/A Status Remarks: Factory Sourced MOQ: 1000 Leadtime: 2-4 Weeks 1 /Pieces stitch to inside center back waistband MKING Garment Brand Tag- MKING#11 n/a Price: \$0.5 MKING Interior Garment Info Tag Var. Code: IGT CODE: MKING#12 MKING Interior Garment Status: In Development Content: 100% Cotton Country of Origin: USA Production MOQ: N/A Production LT: N/A Status 1./Pieces stitch to inside center back waistband behind brand tag Info Tag- MKING#12 n/a Color: White Price: \$0.10 Price: \$0.20 Components 10 Total **\$17.90**



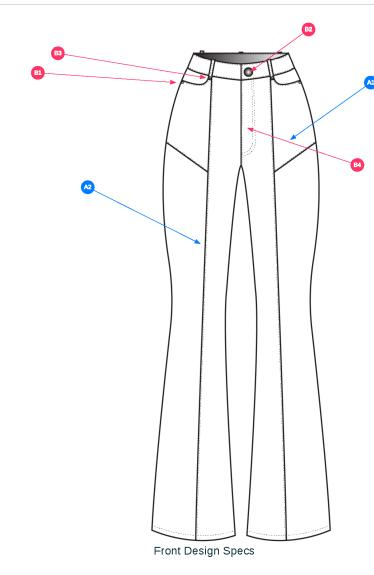
Images / Construction

Comments (2) A1 Slanted patch pocket

A2 Design seam down center of leg

Components (4)

- B1 MKING Brass Denim Rivets (JM Buttons)
- B2 MKING Denim Tack Button (JM Buttons)
- B3 MKING Brass Denim Rivets (JM Buttons)
- B4 MKING Metal Closed Bottom Zipper

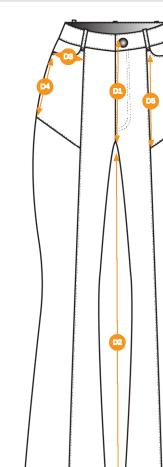


Created with backbone © Academy of Art Page 3 of 22 Created with backbone © Academy of Art Page 8 of 22

Images / Construction

MKING Fulton Jeans - Style #On1Mh
FSH683 Computerized Product Design , Bottoms, Spring, 2021

Images / Construction



Front POM

Points of measure (5)

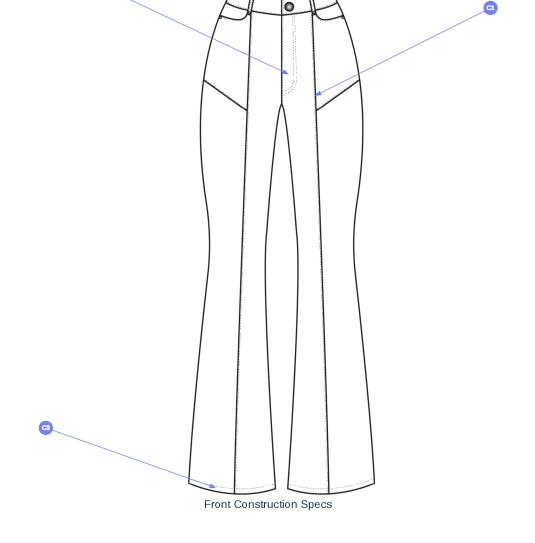
D1 Front Rise

D2 Inseam Length

D3 front pocket width

D4 front pocket length - at side seam

D5 Front pocket length - at CF leg seam



Construction Details (3)

C1 Superimposed Seam with Single Needle Topstitch

C2 Double Needle Top Stitch

C3 2 Fold Bendback Hem with Single Needle Topstitch

Created with backbone © Academy of Art Page 9 of 22 Created with backbone © Academy of Art Page 10 of 22

BUSY PLACE COLLECTION LOOKBOOK

Images / Construction

Construction Details (2)

C1 Superimposed Seam with Single Needle Topstitch

C2 Double Needle Top Stitch







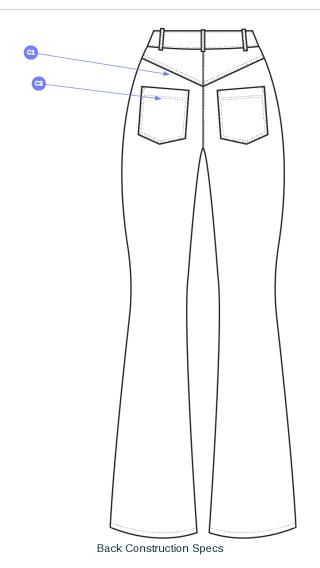
Waistband Height at CF

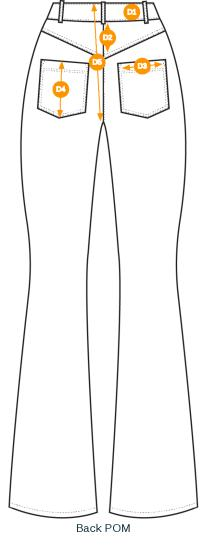
D2 back yoke height

D3 back pocket width

D4 Back pocket length

D5 Back Rise





Created with backbone © Academy of Art Page 12 of 22 Created with backbone © Academy of Art Page 13 of 22



Size Specifications - Graded Rules

Sample Size: 30

| POINT OF MEASURE | CODE | HOW TO MEASURE | CRITICA L | TYP E | TOLERANC E | 26 | 27 | 28 | 29 | 30 | 31 | 32 | 33 | 34 | 35 | 36 | 37 | 38 |
|--------------------------------------|-------------|--|--------------|----------|---------------|----------|----------|----------|----------|--------------|---------|---------|---------|---------|---------|---------|---------|---------|
| Inseam Length | INSM LGT | Measure from crotch seam to bottom leg hem | false | Full | 1/4 in | -1/4 in | -1/4 in | -1/4 in | -1/4 in | 30 in | 1/4 in | 1/4 in | 1/4 in | 1/4 in | 1/4 in | 1/4 in | 1/4 in | 1/4 in |
| back yoke height | CUwB6Y | measure at center back starting where waistband meets yoke, finishing where yoke meets back pant | false | Full | 1/4 in | 0 in | 0 in | 0 in | 0 in | 2 1/4 in | 0 in | 0 in | 0 in | 0 in | 0 in | 0 in | 0 in | 0 in |
| front pocket width | DkydMj | measure across pocket at widest point | true | Full | 1/8 in | 0 in | 0 in | 0 in | 0 in | 5 1/4 in | 0 in | 0 in | 0 in | 0 in | 0 in | 0 in | 0 in | 0 in |
| front pocket length - at side seam | ixfaiL | measure length of pocket at longest point | false | Full | 1/8 in | 0 in | 0 in | 0 in | 0 in | 6 1/2 in | 0 in | 0 in | 0 in | 0 in | 0 in | 0 in | 0 in | 0 in |
| Front pocket length - at CF leg seam | nykQmL | Measure from waistband seam to bottom edge of pocket on CF leg seam | false | Full | 1/4 in | 0 in | 0 in | 0 in | 0 in | 8 in | 0 in | 0 in | 0 in | 0 in | 0 in | 0 in | 0 in | 0 in |
| Front Rise | FRT RS | center front seam from the crotch seam to the top of the front waistband | true | Full | 3/8 in | 0 in | -3/8 in | -3/8 in | -3/8 in | 10 1/2 in | 3/8 in |
| Back Rise | BK RS | center back seam from the crotch to the top of the back waistband | true | Full | 3/8 in | 0 in | -3/8 in | -3/8 in | -3/8 in | 16 1/2 in | 3/8 in |
| back pocket width | vG5wwi | measure width of back pocket at widest point | false | Full | 1/8 in | 0 in | 0 in | 0 in | 0 in | 6 in | 0 in | 0 in | 0 in | 0 in | 0 in | 0 in | 0 in | 0 in |
| Back pocket length | BgDSgP | Measure length of pocket at longest point | false | Full | 1/8 in | 0 in | 0 in | 0 in | 0 in | 6 1/2 in | 0 in | 0 in | 0 in | 0 in | 0 in | 0 in | 0 in | 0 in |
| Waistband Height at CF | ibTGQp | Width of finished waistband | false | Full | 1/8 in | 0 in | 0 in | 0 in | 0 in | 1 1/2 in | 0 in | 0 in | 0 in | 0 in | 0 in | 0 in | 0 in | 0 in |
| Belt Loop Length | ObGaKC | Length of sewn belt loop | false | Full | 1/8 in | 0 in | 0 in | 0 in | 0 in | 2 1/2 in | 0 in | 0 in | 0 in | 0 in | 0 in | 0 in | 0 in | 0 in |
| Belt Loop Width | uWltza | Measure width of belt loops | false | Full | 1/16 in | 0 in | 0 in | 0 in | 0 in | 3/8 in | 0 in | 0 in | 0 in | 0 in | 0 in | 0 in | 0 in | 0 in |
| Leg Opening Width | msJ5gQ | Measure at edge of leg opening from seam to seam | true | Half | 1/4 in | -1/4 in | -1/4 in | -1/4 in | -1/4 in | 12 in | 1/4 in | 1/4 in | 1/4 in | 1/4 in | 1/4 in | 1/4 in | 1/4 in | 1/4 in |
| Waist Width - Top of waistband | degfSs | With front and back waistbands together, meaure along the top edge of waistband, from side seam to side seam. | true | Half | 1/4 in | -3/4 in | -3/4 in | -3/4 in | -3/4 in | 15 1/4 in | 3/4 in |
| Waist Width - Bottom of waistband | 34Dw9j | with front and back waistbands together, measure along the bottom edge of waistband, from seam to seam. | true | Half | 1/4 in | -3/4 in | -3/4 in | -3/4 in | -3/4 in | 16 in | 3/4 in | 3/4 in | 3/4 in | 3/4 in | 3/4 in | 3/4 in | 3/4 in | 3/4 in |
| Thigh Width | s6wdmP | Measure 1" below cotch seam, then across thigh. | true | Half | 1/4 in | -7/16 in | -7/16 in | -7/16 in | -7/16 in | 12 1/2 in | 7/16 in |
| Knee Width | tM5Mr∀ | Measure 12" below crotch seam, then across leg from edge to edge | false | Half | 1/4 in | -1/4 in | -1/4 in | -1/4 in | -1/4 in | 9 in | 1/4 in | 1/4 in | 1/4 in | 1/4 in | 1/4 in | 1/4 in | 1/4 in | 1/4 in |

Created with backbone S Academy of Art Page 16 of 22



Size Specifications - Graded Rules

| High Hip width - 3 point measurement | 8KH95U | Measure 4" below waistband seam at side seams and CF. Then measure across hitting all 3 points. | true | Half | 1/4 in | -3/4 in | -3/4 in | -3/4 in | -3/4 in | 19 1/4 in | 3/4 in |
|---|--------|---|-------|------|--------|---------|---------|---------|---------|--------------|--------|--------|--------|--------|--------|--------|--------|--------|
| Low Hip width - 3 point measurement | 0VH3SA | Measure 7" below waistband seam at side seams and CF. Then measure across hitting all 3 points. | true | Half | 1/4 in | -3/4 in | -3/4 in | -3/4 in | -3/4 in | 20 3/4 in | 3/4 in |
| Back pocket Width | dclJVq | | true | Full | 1/4 in | 0 in | 0 in | 0 in | 0 in | 6 1/4 in | 0 in | 0 in | 0 in | 0 in | 0 in | 0 in | 0 in | 0 in |
| Back pocket length - Center of pocket | CiEuw0 | | false | Full | 1/4 in | 0 in | 0 in | 0 in | 0 in | 6 3/4 in | 0 in | 0 in | 0 in | 0 in | 0 in | 0 in | 0 in | 0 in |
| Back pocket: Distance from waistband (closest to side seam) | Bxxp2R | On outer edge of back pocket, measure from top edge of pocket to waistband seam | false | Full | 1/4 in | 0 in | 0 in | 0 in | 0 in | 2 1/2 in | 0 in | 0 in | 0 in | 0 in | 0 in | 0 in | 0 in | 0 in |
| Back pocket: Distance from waistband (closest to CB) | if1dsL | Measure from innermost edge of back pocket to waistband seam | false | Full | 1/4 in | 0 in | 0 in | 0 in | 0 in | 3 1/4 in | 0 in | 0 in | 0 in | 0 in | 0 in | 0 in | 0 in | 0 in |
| back pocket: Distance from CB seam | lq6QX9 | Measure from CB to top inner edge of back pocket | false | Full | 1/4 in | 0 in | 0 in | 0 in | 0 in | 1 1/4 in | 0 in | 0 in | 0 in | 0 in | 0 in | 0 in | 0 in | 0 in |
| Fly Length | CBIJ9Y | Measure from waistband seam to | false | Full | 1/8 in | -1/8 in | -1/8 in | -1/8 in | -1/8 in | 6 in | 1/8 in | 1/8 in | 1/8 in | 1/8 in | 1/8 in | 1/8 in | 1/8 in | 1/8 in |

Created with backbone © Academy of Art Page 17 of 22



Size Specifications - Graded Measurements

Sample Size: 30

| POINT OF MEASURE | CODE | HOW TO MEASURE | CRITIC AL | TYP E | TOLERAN CE | 26 | 27 | 28 | 29 | 30 | 31 | 32 | 33 | 34 | 35 | 36 | 37 | 38 |
|--------------------------------------|-------------|--|--------------|----------|---------------|--------------|--------------|--------------|--------------|--------------|-----------|--------------|-----------|--------------|-----------|--------------|--------------|--------------|
| Inseam Length | INSM LGT | Measure from crotch seam to bottom leg hem | false | Ful I | 1/4 in | 29 in | 29 1/4 in | 29 1/2 in | 29 3/4 in | 30 in | 30 1/4 in | 30 1/2 in | 30 3/4 in | 31 in | 31 1/4 in | 31 1/2 in | 31 3/4 in | 32 in |
| back yoke height | CUwB6 Y | measure at center back starting where waistband meets yoke, finishing where yoke meets back pant | false | Ful I | 1/4 in | 2 1/4 in | 2 1/4 in | 2 1/4 in | 2 1/4 in | 2 1/4 in | 2 1/4 in | 2 1/4 in | 2 1/4 in | 2 1/4 in | 2 1/4 in | 2 1/4 in | 2 1/4 in | 2 1/4 in |
| front pocket width | DkydMj | measure across pocket at widest point | true | Ful I | 1/8 in | 5 1/4 in | 5 1/4 in | 5 1/4 in | 5 1/4 in | 5 1/4 in | 5 1/4 in | 5 1/4 in | 5 1/4 in | 5 1/4 in | 5 1/4 in | 5 1/4 in | 5 1/4 in | 5 1/4 in |
| front pocket length - at side seam | ixfaiL | measure length of pocket at longest point | false | Ful I | 1/8 in | 6 1/2 in | 6 1/2 in | 6 1/2 in | 6 1/2 in | 6 1/2 in | 6 1/2 in | 6 1/2 in | 6 1/2 in | 6 1/2 in | 6 1/2 in | 6 1/2 in | 6 1/2 in | 6 1/2 in |
| Front pocket length - at CF leg seam | nykQmL | Measure from waistband seam to bottom edge of pocket on CF leg seam | false | Ful I | 1/4 in | 8 in | 8 in | 8 in | 8 in | 8 in | 8 in | 8 in | 8 in | 8 in | 8 in | 8 in | 8 in | 8 in |
| Front Rise | FRT RS | center front seam from the crotch seam to the top of the front waistband | true | Ful I | 3/8 in | 9 3/8 in | 9 3/8 in | 9 3/4 in | 10 1/8 in | 10 1/2 in | 10 7/8 in | 11 1/4 in | 11 5/8 in | 12 in | 12 3/8 in | 12 3/4 in | 13 1/8 in | 13 1/2 in |
| Back Rise | BK RS | center back seam from the crotch to the top of the back waistband | true | Ful I | 3/8 in | 15 3/8 in | 15 3/8 in | 15 3/4 in | 16 1/8 in | 16 1/2 in | 16 7/8 in | 17 1/4 in | 17 5/8 in | 18 in | 18 3/8 in | 18 3/4 in | 19 1/8 in | 19 1/2 in |
| back pocket width | vG5wwi | measure width of back pocket at widest point | false | Ful I | 1/8 in | 6 in | 6 in | 6 in | 6 in | 6 in | 6 in | 6 in | 6 in | 6 in | 6 in | 6 in | 6 in | 6 in |
| Back pocket length | BgDSgP | Measure length of pocket at longest point | false | Ful I | 1/8 in | 6 1/2 in | 6 1/2 in | 6 1/2 in | 6 1/2 in | 6 1/2 in | 6 1/2 in | 6 1/2 in | 6 1/2 in | 6 1/2 in | 6 1/2 in | 6 1/2 in | 6 1/2 in | 6 1/2 in |
| Waistband Height at CF | ibTGQp | Width of finished waistband | false | Ful | 1/8 in | 1 1/2 in | 1 1/2 in | 1 1/2 in | 1 1/2 in | 1 1/2 in | 1 1/2 in | 1 1/2 in | 1 1/2 in | 1 1/2 in | 1 1/2 in | 1 1/2 in | 1 1/2 in | 1 1/2 in |
| Belt Loop Length | ObGaK C | Length of sewn belt loop | false | Ful | 1/8 in | 2 1/2 in | 2 1/2 in | 2 1/2 in | 2 1/2 in | 2 1/2 in | 2 1/2 in | 2 1/2 in | 2 1/2 in | 2 1/2 in | 2 1/2 in | 2 1/2 in | 2 1/2 in | 2 1/2 in |
| Belt Loop Width | uWltza | Measure width of belt loops | false | Ful | 1/16 in | 3/8 in | 3/8 in | 3/8 in | 3/8 in | 3/8 in | 3/8 in | 3/8 in | 3/8 in |
| Leg Opening Width | msJ5gQ | Measure at edge of leg opening from seam to seam | true | Hal f | 1/4 in | 11 in | 11 1/4 in | 11 1/2 in | 11 3/4 in | 12 in | 12 1/4 in | 12 1/2 in | 12 3/4 in | 13 in | 13 1/4 in | 13 1/2 in | 13 3/4 in | 14 in |
| Waist Width - Top of waistband | degfSs | With front and back waistbands together, meaure along the top edge of waistband, from side seam to side seam. | true | Hal f | 1/4 in | 12 1/4 in | 13 in | 13 3/4 in | 14 1/2 in | 15 1/4 in | 16 in | 16 3/4 in | 17 1/2 in | 18 1/4 in | 19 in | 19 3/4 in | 20 1/2 in | 21 1/4 in |
| Waist Width - Bottom of waistband | 34Dw9j | with front and back waistbands together, measure along the bottom edge of waistband, from seam to seam. | true | Hal f | 1/4 in | 13 in | 13 3/4 in | 14 1/2 in | 15 1/4 in | 16 in | 16 3/4 in | 17 1/2 in | 18 1/4 in | 19 in | 19 3/4 in | 20 1/2 in | 21 1/4 in | 22 in |

Created with backbone S Academy of Art Page 18 of 22



Size Specifications - Graded Measurements

| Thigh Width | s6wdmP | Measure 1" below cotch seam, then across thigh. | true | Hal f | 1/4 in | 10 3/4 in | 11 3/16 in | 11 5/8 in | 12 1/16 in | 12 1/2 in | 12 15/16 in | 13 3/8 in | 13 13/16 in | 14 1/4 in | 14 11/16 in | 15 1/8 in | 15 9/16 in | 16 in |
|---|--------|--|-------|----------|--------|--------------|---------------|--------------|---------------|--------------|----------------|--------------|----------------|--------------|----------------|--------------|---------------|--------------|
| Knee Width | tM5MrV | Measure 12" below crotch seam, then across leg from edge to edge | false | Hal f | 1/4 in | 8 in | 8 1/4 in | 8 1/2 in | 8 3/4 in | 9 in | 9 1/4 in | 9 1/2 in | 9 3/4 in | 10 in | 10 1/4 in | 10 1/2 in | 10 3/4 in | 11 in |
| High Hip width - 3 point measurement | 8KH95U | Measure 4" below waistband seam at side seams and CF. Then measure across hitting all 3 points. | true | Hal f | 1/4 in | 16 1/4 in | 17 in | 17 3/4 in | 18 1/2 in | 19 1/4 in | 20 in | 20 3/4 in | 21 1/2 in | 22 1/4 in | 23 in | 23 3/4 in | 24 1/2 in | 25 1/4 in |
| Low Hip width - 3 point measurement | 0VH3SA | Measure 7" below waistband seam at side seams and CF. Then measure across hitting all 3 points. | true | Hal f | 1/4 in | 17 3/4 in | 18 1/2 in | 19 1/4 in | 20 in | 20 3/4 in | 21 1/2 in | 22 1/4 in | 23 in | 23 3/4 in | 24 1/2 in | 25 1/4 in | 26 in | 26 3/4 in |
| Back pocket Width | dclJVq | | true | Ful | 1/4 in | 6 1/4 in | 6 1/4 in | 6 1/4 in | 6 1/4 in | 6 1/4 in | 6 1/4 in | 6 1/4 in | 6 1/4 in | 6 1/4 in | 6 1/4 in | 6 1/4 in | 6 1/4 in | 6 1/4 in |
| Back pocket length - Center of pocket | CiEuw0 | | false | Ful | 1/4 in | 6 3/4 in | 6 3/4 in | 6 3/4 in | 6 3/4 in | 6 3/4 in | 6 3/4 in | 6 3/4 in | 6 3/4 in | 6 3/4 in | 6 3/4 in | 6 3/4 in | 6 3/4 in | 6 3/4 in |
| Back pocket: Distance from waistband (closest to side seam) | Bxxp2R | On outer edge of back pocket, measure from top edge of pocket to waistband seam | false | Ful I | 1/4 in | 2 1/2 in | 2 1/2 in | 2 1/2 in | 2 1/2 in | 2 1/2 in | 2 1/2 in | 2 1/2 in | 2 1/2 in | 2 1/2 in | 2 1/2 in | 2 1/2 in | 2 1/2 in | 2 1/2 in |
| Back pocket: Distance from waistband (closest to CB) | if1dsL | Measure from innermost edge of back pocket to waistband seam | false | Ful I | 1/4 in | 3 1/4 in | 3 1/4 in | 3 1/4 in | 3 1/4 in | 3 1/4 in | 3 1/4 in | 3 1/4 in | 3 1/4 in | 3 1/4 in | 3 1/4 in | 3 1/4 in | 3 1/4 in | 3 1/4 in |
| back pocket: Distance from CB seam | lq6QX9 | Measure from CB to top inner edge of back pocket | false | Ful I | 1/4 in | 1 1/4 in | 1 1/4 in | 1 1/4 in | 1 1/4 in | 1 1/4 in | 1 1/4 in | 1 1/4 in | 1 1/4 in | 1 1/4 in | 1 1/4 in | 1 1/4 in | 1 1/4 in | 1 1/4 in |
| Fly Length | CBIJ9Y | Measure from waistband seam to bottom stitch of CF fly. | false | Ful | 1/8 in | 5 1/2 in | 5 5/8 in | 5 3/4 in | 5 7/8 in | 6 in | 6 1/8 in | 6 1/4 in | 6 3/8 in | 6 1/2 in | 6 5/8 in | 6 3/4 in | 6 7/8 in | 7 in |

Created with **backbone** © Academy of Art Page 19 of 22

PANTS CLAIRE _ • • SHEE

| Cost Sheet: | BUSY PLACE | | Total Order Quantity Colorways | 200 Fog, Watercolor Daisy | |
|--------------|-------------------------------------|--|--------------------------------------|-------------------------------|-----------------------|
| Style #: | SU22_1232 - Claire Pants | | Date: | 11/20/2021 | |
| iti | Wide leg elastic waisted pants with | | Cina Baura | VC VVI | |
| Description: | ties at side. | | Size Range | XS-XXL | |
| Season: | SU22 | | Factory | THE EVANS GROUP | |
| A | Fabric | Yards | Width | | Total |
| | Horizon Brushed Lyocell Twill | 1.5 | 57" Bulk fabric order 40% disc | 10.40 coun \$6.42 | 15.6 \$11.2 |
| | Medium Weight Interfacing | 0.25 | | \$0.60 | \$0.1 |
| | | 0.20 | | 75.00 | 7.0 |
| | | | | Total Fabric Cost = | \$11.3 |
| | | | | • | |
| В | Trims/Findings | Quantity | Size | | Total |
| | Thread 1.5" Knitted elastic | 10 0.5 | | 0.001 \$0.10 | \$0.0 \$0.0 |
| | 1.5 Killited elastic | 0.5 | | \$0.10 | Ş0.0 |
| | | | | | |
| | | | | Total Trims/Findings Cost = | \$0.06 |
| С | Packaging/Labels | Quantity | Size | | Total |
| | BUSY PLACE Brand Tag | 1 | | \$0.50 | \$0.5 |
| | Interior garment info tag | 1 | | \$0.20 | \$0.2 |
| | BUSY PLACE Hang Tag | 1 | | \$0.50 | \$0.5 |
| | | | | | |
| | | | | Total Packaging/Labels Cost = | \$1.2 |
| D | Development and Labor | l | T | | |
| | Pattern Making | | \$165 an hour x 1 hours / 2 units | 200 | \$0.8 |
| | | | | | |
| | Grading | | \$500 / 200 units | | \$2.5 |
| | Marker Making | | \$500 / 200 units | | \$2.5 |
| | Sample cost | one prototype, 1 PPS Sar | 350 x 2/ 200 units | | \$3.5 |
| | Labora | 01 | | | ¢ar. |
| | Labor | Production pricing per u | nit (approximate) | T | \$35.0 |
| _ | | | | Total Development and Labor | \$44.3 |
| E | First Cost (=A+B+C+ D) | | | | \$58.1 |
| | | | | | |
| F | Shipping, Transporation, Miscellane | | | | Total |
| | Duty % | 0% | | | |
| | Testing | Garment Performance Te retention, crocking. | sung: Sminkage, dye | \$300 / 200 units | \$1.5 |
| | Freight - materials to fty | T-Force Freight: Seattle to | D LA | | \$1.5 |
| | Shipping - fty to HQ | T-Force Freight: LA to SF | | | \$0.1 |
| | Insurance | | | | |
| | Agent fee | | | Total Miscellaneous | ć2.1 |
| | Final Landed Cost (=E+F) | | | iotai Miscellaneous | \$3.1 61. 3 |
| | | | | | |
| | Retail Mark up 50% | | | 0.50 | \$59.7 |
| | Suggested Retail | | | | \$121. |
| | | | | Actual Retail | \$12 |





| Cost Sheet: | BUSY PLACE | | Total Unit Colorways | 500 Fog Patchwork | |
|--------------|--|---------------------------|-------------------------------|--------------------------------|---------------|
| Style #: | FA22_ 1320 Fulton Jeans | | Date: | 4/18/2022 | |
| <u>'</u> | _ | | | | |
| Description: | Crop length straight leg jeans | | Size Range | 26-32 | |
| Season: | FA22 | | Factory | THE EVANS GROUP | |
| A | Fabric | Yards | Width | Cost | Total |
| - | PBD Patch Jacquard Denim | | 58" | 9.75 | |
| | | | Bulk fabric order 40% discou |) \$6.59 | \$9.8 |
| | Cotton/Poly ripstop | 0.25 | | 7.35 | 1.837 |
| | | 1 | Bulk fabric order 40% discour | | \$1.1 |
| | Medium Weight Interfacing | 0.25 | | \$0.60 | • |
| | | | | Total Fabric Cost = | \$11.13 |
| В | Trims/Findings | Quantity | Size | Cost | Total |
| | Thread | 10 | | 0.001 | \$0.01 |
| | Metal closed bottom zipper | 1 | | \$0.82 | \$0.82 |
| | Denim Shank Button | 1 4 | | \$0.35 | \$0.35 |
| | Brass Rivets | 4 | | \$0.08 | \$0.32 |
| | | | | Total Trims/Findings Cost = | \$1.50 |
| С | Packaging/Labels | Quantity | Size | Cost | Total |
| - | BUSY PLACE Brand Tag | 1 | | \$0.50 | \$0.50 |
| | Interior garment info tag | 1 | | \$0.20 | \$0.20 |
| | BUSY PLACE Hang Tag | 1 | | \$0.50 | \$0.50 |
| | | | | | |
| | | | | Total Packaging/Labels Cost = | \$1.20 |
| D | Development and Labor | | | Total Fuellaging/ Euroeis Cost | V1.20 |
| | | Existing pattern with no | | | |
| | Pattern Making | corrections | \$165 an hour / 500 units | | \$0.33 |
| | Grading | | \$500 / 500 units | | \$1.00 |
| | Marker Making | | \$500 / 500 units | | \$1.00 |
| | Sample cost | 1 PPS Sample | 350 / 500 units | | \$0.70 |
| | Labor | Production pricing per u | ait (approximate) | | \$40.00 |
| | Labor | Froduction pricing per di | пт (арргохипате) | Total Davidanment and Labor | \$43.03 |
| | | | | Total Development and Labor | |
| E | First Cost (=A+B+C+ D) | | | | \$58.06 |
| | | | | | |
| | Shipping, Transporation, Miscella | anus | | | Total |
| | Duty % | 0% | | | . Juli |
| | , | Garment Performance Te | | | |
| | Testing | retention, crocking. | | \$300 / 500 units | \$0.60 |
| | Freight - Materials to fty | T-Force Freight: LA to | | | \$1.76 |
| | Shipping - finished units to HQ | T-Force Freight: LA to | | | \$0.37 |
| | Insurance | | | | - |
| | Agent fee | | | | |
| | | | | Total Miscellaneous | \$2.73 |
| | | | | | |
| | Final Landed Cost (=E+F) | | | | 60.79 |
| | Final Landed Cost (=E+F) Retail Mark up 56% | | | 0.40 | 60.7 9 |
| | | | | 0.40 | |
| | | | | 0.40 | |

Actual Retail

П

JEANS

JESSI _ • •

| Cost Sheet: | BUSY PLACE | | Order Quantity | 300 units | | |
|--------------|---|---|---------------------------------------|--|-------|------------------|
| | | | Colorways | Alabaster, Turmeric, Fog | | |
| Style #: | FA22_1308 - Jessie Wrap Top | | Date: | 4/19/2022 | | |
| | L | | | | | |
| Description: | bishop sleeve wrap top with bound neckline and hem. | | Size Range | XS-XXL | | |
| | | | | | | |
| Season: | FA22 | | Factory | THE EVANS GROUP | | |
| Α | Fabric | Yards | Width | Cost | Total | |
| | Harper Viscose Linen Slub | 2.25 | | 8.45 | | \$19.01 |
| | A A . dt MAY to be a few to . | 0.25 | Bulk fabric 40% discount | \$5.07 | | \$11.41 |
| | Medium Weight Interfacing | 0.25 | | \$0.60 | 1 | \$0.15 |
| | | | | | | |
| | | | | Total Fabric Cost = | _ | \$11.56 |
| | | | | 10.001.0001.0000 | | Ģ11.50 |
| В | Trims/Findings | Quantity | Size | Cost | Total | |
| | Thread | 10 | | 0.001 | | \$0.01 |
| | Corozo Nut Buttons | 4 | 14L | \$0.15 | 1 | \$0.60 |
| | | | | | | |
| i | | | | | | |
| | | | | Total Trims/Findings Cost = | | \$0.61 |
| | | | | | | |
| С | Packaging/Labels | Quantity | Size | Cost | Total | 40.50 |
| | BUSY PLACE Brand Tag Interior garment info tag | 1 1 | | \$0.50 \$0.20 | 1 | \$0.50 \$0.20 |
| | BUSY PLACE Hang Tag | 1 | | \$0.50 | | \$0.50 |
| | | | | 7 | | |
| | | | | | | |
| | | | | Total Packaging/Labels Cost = | | \$1.20 |
| 6 | Development and Johan | | | | | |
| D | Development and Labor | Existing pattern with no | | | | |
| | Pattern Making | corrections | \$165 an hour / 300 units | | | \$0.55 |
| | Conding | | ¢500 / 200:t- | | | ¢1.67 |
| | Grading | | \$500 / 300 units | | | \$1.67 |
| | Marker Making | | \$500 / 300 units | | | \$1.67 |
| | Famula cost | 1 PPS Sample | 350 / 300 units | | | ¢1 17 |
| | Sample cost | 1 PP3 Sample | 550 / 500 utilits | | | \$1.17 |
| | Labor | Production pricing per u | nit (approximate) | | | \$45.00 |
| | | | | Total Development and Labor = | | \$50.06 |
| | | | | Total Development and Eddor = | | 750.00 |
| E | First Cost (=A+B+C+ D) | | | | | \$63.64 |
| | | | | | | |
| | | | | | | |
| _ | Shipping, Transporation, Miscellaneous | | | | Total | |
| r | 1 | 1 000 | | | Total | |
| | Duty % | 0% | · · · · · · · · · · · · · · · · · · · | | | |
| | | Garment Performance Te | esting: Shrinkage, dye | ************************************** | | 4 |
| | Testing Freight - Raw Materials to FTY | retention, crocking. T-Force Freight: Seattle t | 0.1.4 | \$300 / 300 units | - | \$1.00 \$1.01 |
| | Shipping - Finished product to HQ | T-Force Freight: LA to SF | 0 124 | | | \$0.10 |
| | Insurance | Troice rieigna Britosi | | | | φο.10 |
| | Agent fee | | | | | |
| | | | | Total Miscellaneous | | \$2.11 |
| | Final Landad Cost (-F.F) | | | | | ĆCE 75 |
| | Final Landed Cost (=E+F) | | | | | \$65.75 |
| | Potail Mark up 52% | | | 0.48 | | Ć71 31 |
| | Retail Mark up 52% | | | 0.48 | | \$71.23 |
| | | | | | | 4.00 |
| | Suggested Retail | | | Actual Retail Price | | \$136.98 |
| | | | | Actual Netall Filte | | \$140.00 |






| Cost Sheet: | BUSY PLACE | | Order Quantity | 200 units | | |
|--------------|---|--|---------------------------|--|-------------|--------------------------------|
| | T | | Colorways: | House Print, Heart Stripe | | |
| Style #: | FA22_3302 - Ozzy Dress | | Date: | 4/18/2022 | | |
| D | Plunging neckline maxi dress | | Ci B | VC VVI | | |
| Description: | with a raglan bishop sleeve | | Size Range | XS-XXL | | |
| Season: | FA22 | <u> </u> | Factory | THE EVANS GROUP | | _ |
| Α | Fabric | Yards | Width | Cost | Total | |
| | Swatchon Printed Viscose Twill | 3 | 50" | 5.28 | | 15. |
| | | | Bulk fabric order 40% | 62.47 | | ćo |
| | Viscosa Challis Lining | 1.5 | discount 55" | \$3.17 4.95 | | \$9. |
| | Viscose Challis Lining | 1.5 | Bulk fabric order 40% | 4.95 | | 7.4 |
| | | | discount | \$2.97 | | \$4. |
| | Medium Weight Interfacing | 0.25 | | \$0.60 | | \$0.: |
| | Wedidin Weight interfacing | 0.23 | | Total Fabric Cost = | | յն. 14. : |
| В | Trims/Findings | Quantity | Size | | Total | |
| В | Trims/Findings Thread | Quantity 10 | | Cost 0.001 | | \$0. |
| | Invisible Zipper | 10 | | \$0.25 | _ | \$0. |
| | Corozo Nut Buttons | | 14L | \$0.15 | | \$0. |
| | COTOZO NUL BULLOTIS | | 146 | \$0.15 | 7 | ٠.υ٠ |
| | | 1 | | | | _ |
| | | + | | Total Trims/Findings Cost = | | \$0.: |
| С | Packaging/Labels | Quantity | Size | Cost | Total | , 0. |
| | BUSY PLACE Brand Tag | 1 | | \$0.50 | | \$0. |
| | Interior garment info tag | 1 | | \$0.20 | | \$0.: |
| | BUSY PLACE Hang Tag | 1 | | \$0.50 | | \$0. <i>!</i> |
| | BOST FLACE Hallg Tag | <u> </u> | | \$0.50 | Ŷ | , |
| | | + | | | | _ |
| | | + | | Total Packaging/Labels Cost = | | \$1.2 |
| D | Development and Labor | | | Total i ackaging/ Labels Cost = | <u> </u> | 71.2 |
| | Development and Labor | Existing pattern with no | | | | |
| | Pattern Making | corrections | \$165 an hour / 200 units | | | \$0. |
| | Grading | COTTECTIONS | \$500 / 200 units | | | \$2. |
| | Marker Making | | \$500 / 200 units | | | \$2. |
| | Sample cost | 1 PPS Sample | 350 / 200 units | | | \$1. |
| | Sumple cost | Production pricing per unit | 550 / 200 umis | | 7 | 71. |
| | Labor | (approximate) | | | Ś | 570 |
| | | Transfer of the state of the st | | Total Development and Labor = | | 77. |
| | First Coat (A.R.C. D) | | | | | |
| F | | | | | \$9 | 93.0 |
| E | First Cost (=A+B+C+ D) | | | | \$9 | 93. |
| E | First Cost (=A+B+C+ D) | | | | \$9 | 93. |
| E | | | | | \$9 | 93.0 |
| F | Shipping, Transporation, | | | | \$9 | 93.0 |
| F | Shipping, Transporation, Miscellaneous | 0% | | | | 93.0 |
| F | Shipping, Transporation, | 0% Garment Performance Testing: S | | | | 93.0 |
| F | Shipping, Transporation, Miscellaneous Duty % | Garment Performance Testing: S | | \$300 / 200 units | Total | \$1.5 |
| F | Shipping, Transporation, Miscellaneous Duty % Testing | Garment Performance Testing: Si crocking. | | \$300 / 200 units | Total \$ | \$1.5 |
| F | Shipping, Transporation, Miscellaneous Duty % Testing Freight - Raw Materials to fty | Garment Performance Testing: S | | \$300 / 200 units | Total \$ | \$1.5 |
| F | Shipping, Transporation, Miscellaneous Duty % Testing | Garment Performance Testing: Si crocking. | | \$300 / 200 units | Total \$ | \$1.5 |
| F | Shipping, Transporation, Miscellaneous Duty % Testing Freight - Raw Materials to fty Shipping - finished product to HQ | Garment Performance Testing: Si crocking. T-Force Freight: Seattle to LA | | \$300 / 200 units | Total \$ | \$1. |
| F | Shipping, Transporation, Miscellaneous Duty % Testing Freight - Raw Materials to fty Shipping - finished product to HQ Insurance | Garment Performance Testing: Si crocking. T-Force Freight: Seattle to LA | | \$300 / 200 units | Total \$ | \$1.5 |
| F | Shipping, Transporation, Miscellaneous Duty % Testing Freight - Raw Materials to fty Shipping - finished product to HQ | Garment Performance Testing: Si crocking. T-Force Freight: Seattle to LA | | | Total | \$1.! \$1.: \$0.4 |
| F | Shipping, Transporation, Miscellaneous Duty % Testing Freight - Raw Materials to fty Shipping - finished product to HQ Insurance Agent fee | Garment Performance Testing: Si crocking. T-Force Freight: Seattle to LA | | \$300 / 200 units Total Miscellaneous | Total | \$1 \$1 \$0 \$3 |
| F | Shipping, Transporation, Miscellaneous Duty % Testing Freight - Raw Materials to fty Shipping - finished product to HQ Insurance | Garment Performance Testing: Si crocking. T-Force Freight: Seattle to LA | | | Total | \$1 \$1 \$0 \$3 |
| F | Shipping, Transporation, Miscellaneous Duty % Testing Freight - Raw Materials to fty Shipping - finished product to HQ Insurance Agent fee Final Landed Cost (=E+F) | Garment Performance Testing: Si crocking. T-Force Freight: Seattle to LA | | | Total | \$1.! \$1. \$0.4 \$3. |
| F | Shipping, Transporation, Miscellaneous Duty % Testing Freight - Raw Materials to fty Shipping - finished product to HQ Insurance Agent fee | Garment Performance Testing: Si crocking. T-Force Freight: Seattle to LA | | | Total | \$1.5 |

RESS

PARKW

| Cost Sheet: | BUSY PLACE | | Total Units Colorways | 100 Black outer, with printed lining | | |
|--------------|--|--|--|---|------------------|--|
| Style #: | FA22_3328 - Parkwide Coat | | Date: | 11/20/2021 | | |
| | Double breasted wool coat with a | | | | | |
| Description: | contrast satin lining. | | Size Range | XS-XXL | | |
| Season: | FA22 | | Factory | THE EVANS GROUP | | |
| Α | Fabric Fabric Adults Ad | Yards | Width | Cost | Total | |
| | Everest Wool/Poly Melton | 2.75 | Bulk fabric order 40% discour | 13.75 | | |
| | Stretch Poly lining | 1.25 | | 4.14 | | |
| | | | Bulk fabric order 40% discour | | | |
| | Medium Weight Interfacing | 0.25 | | 0.6 | \$0.15 | |
| | | | | Total Fabric Cost = | \$25.95 | |
| В | Trims/Findings | Quantity | Size | Cost | Total | |
| | Wooden Shank Buttons | 5 | | \$0.45 | | |
| | Thread | 20 | | \$0.01 | \$0.20 | |
| | | | | | | |
| | | | | | | |
| | | | | Total Trims/Findings Cost = | \$2.45 | |
| | | | | | | |
| С | Packaging/Labels | Quantity | Size | Cost | Total | |
| | BUSY PLACE Brand Tag Interior garment info tag | 1 1 | | \$0.50 \$0 | | |
| | BUSY PLACE Hang Tag | 1 | | \$0.50 | | |
| | | | | · | | |
| | | | | | | |
| | | | | Total Packaging/Labels Cost = | \$1.20 | |
| D | Development and Labor | 1 | I | | T | |
| | | | | | | |
| | Pattern Making | | \$165 an hour x 1 hours / 200 | units | \$0.83 | |
| | Grading | | \$500 / 200 units | | \$2.50 | |
| | Marker Making | | \$500 / 200 units | | \$2.50 | |
| | Sample cost | one prototype, 1 PPS Sar | 350 x 2/ 200 units | | \$3.50 | |
| | | | | | | |
| | | | | | 6420.0 | |
| | Labor | Production pricing per u | nit (approximate) | | \$120.0 | |
| | | | | Total Development and Labor | \$129.33 | |
| _ | 5: 6 (A . D . G . D) | | | | 4450.00 | |
| E | First Cost (=A+B+C+ D) | | | | \$158.93 | |
| | | | | | | |
| F | Shipping, Transporation, Miscellaned | us | | | Total | |
| | Duty % | 0% | | | | |
| | Tosting | Garment Performance Te | esting: Shrinkage, dye | \$200 / 200 units | ¢1 F0 | |
| | Testing Freight -Raw materials to fty | retention, crocking. T-Force Freight: Seattle t | n I.A | \$300 / 200 units | \$1.50 \$1.62 | |
| | Shipping - finished product to HQ | T-Force Freight: LA to SF | <u>, </u> | | \$3.2 | |
| | Insurance | | | | | |
| | Agent fee | | | | | |
| | | | | Total Miscellaneous | \$6.3 | |
| | Final Landed Cost (=E+F) | | | | \$165.2 | |
| | Retail Mark up 53% 0.47 | | | | | |
| | | | | 0.47 | 188.3 | |
| | Suggested Retail | | | | \$351.6 | |
| | | | | Actual Retail | \$350 | |





| Cost Sheet: | BUSY PLACE | | Total Units Colorways | 200 Citrus, Gelato | |
|--------------|--|----------------------------|--------------------------------------|-------------------------------|------------------|
| tyle #: | SP23 2102 - Sonoma Jumpsuit | | Date: | 4/18/2022 | |
| ,, | | | | ,, = 4, = 5 = 5 | |
| | Short sleeve, long pant jumpsuit with | | | | |
| Description: | smocking at waist | | Size Range | XS-XXL | |
| eason: | SP23 | | Factory | THE EVANS GROUP | |
| 1 | Fabric | Yards | Width | | Total |
| | Harper Linen Slub Weave | 2.25 | 50" Bulk fabric order 40% discoun | 8.45 3 \$5.07 | 19.01 \$11.41 |
| | Medium Weight Interfacing | 0.25 | | \$0.60 | \$0.15 |
| | Treature Treight Internating | 0.23 | | \$0.00 | ψ0.13 |
| | | | | Total Fabric Cost = | \$11.56 |
| | The state of the s | | 61 | | |
| | Trims/Findings | Quantity 10 | Size | | Total |
| | Thread Elastic smocking thread | 10 | | 0.001 \$0.02 | \$0.01 \$0.20 |
| | Corozo nut button | 9 | | \$0.15 | \$1.35 |
| | | | | ,,,,, | 7 |
| | | | | Total Trims/Findings Cost = | \$1.56 |
| | | | | | |
| | Packaging/Labels BUSY PLACE Brand Tag | Quantity 1 | Size | Cost \$0.50 | Total |
| | Interior garment info tag | 1 | | \$0.50 | \$0.50 \$0.20 |
| | BUSY PLACE Hang Tag | 1 | | \$0.50 | \$0.50 |
| | BOST PROEFILING TOG | <u> </u> | | Ç0.30 | \$6.50 |
| | | | | | |
| | | | | Total Packaging/Labels Cost = | \$1.20 |
|) | Development and Labor | | | | |
| | | | \$165 an hour x 1 hours / 200 | | |
| | Pattern Making | | units | | \$0.83 |
| | Grading | | \$500 / 200 units | | \$2.50 |
| | Marker Making | | \$500 / 200 units | | \$2.50 |
| | Sample cost | one prototype, 1 PPS Sar | 350 x 2/ 200 units | | \$3.50 |
| | | | | | |
| | | | | | |
| | Labor | Production pricing per ur | nit (approximate) | | \$50.00 |
| | 1 | | | Total Labor | \$59.33 |
| | First Cost (=A+B+C+ D) | | | | \$73.65 |
| | | | | • | |
| | | | | | |
| | Shipping, Transporation, Miscellaneous Duty % | 0% | | | Total |
| | Duty /0 | Garment Performance Te | | | |
| | Testing | retention, crocking. | | \$300 / 200 units | \$1.50 |
| | Freight - materials to fty | T-Force Freight: Seattle t | to LA | | \$1.58 |
| | Shipping - finished product to HQ | T-Force Freight: LA to SF | | | \$0.27 |
| | Insurance | | | | |
| | Agent fee | | | | |
| | | | | Total Miscellaneous | \$3.35 |
| | | | | Total Miscellaneous | ψ5.55 |
| | Final Landed Cost (=E+F) | | | Total Wiscentificous | \$77.00 |
| | Final Landed Cost (=E+F) Retail Mark up 52% | | | 0.48 | |
| | | | | | \$77.00 |

亩

BUJY PLACE 802-379-4214 November 20 2021 Phone Number Date Website PO Number www.busyplacesf.com PO_002103 Email hello@busyplacesf.com 1275 Washington St. Apt 3 **Company Address** San Francisco CA 94108 Vendor Name Gordon Fabrics LTD Website https://www.gordonfabrics.ca/ Shelly Anderson Contact shelly@gordonfabrics.ca Address 1135-6900 Graybar Road, Richmond BC, Canada, (604) 275-2672 Phone Number V6W 0A5 Ship To **BUSY PLACE** Name c/o Martha King 1275 Washington St. Apt 3 San Francisco CA Phone Number 802-379-4214 94108 Fabric Name Color Quantity Unit Price Total Sample Yardage for Dev Mulberry \$129.00 Horizon \$12.90 \$156.50 Geneva Ivory \$15.65 \$109.50 Marsala \$10.95 Harper \$81.25 Black \$16.25 Everest \$76.00 Selena Digital 2633 \$15.20 Magenta \$57.25 Olivia Digital 2629 Blush/Copper \$11.45 Subtotal \$480.50 Additional Notes/Special Instructions 0.00 12/31/2021 Tax: 0% DELIVERY DATE: Total 12/14/2021 480.50 **CANCELLATION DATE:** PAYMENT TERMS CIA FOB SHIPMENT TERMS Print Name

Signature

| GFL GORDON FABRICS LT | #1135 - 6900 Graybar Road, Richmond, BC, Canada, V6W (Tel.: (604) 275-2672 Fax: (604) 275-4978 | Toll Free: (800) 663-3131 Web Site: www.gordonfabrics | | Invoice SI-1024419 | |
|--|--|--|---|--------------------|----------------|
| B 12 Ap Sa | tn: Martha King USY PLACE 75 Washington St. tt #3 n Francisco, CA, United States 108 | Email: kelly@gordonfabrii BUS1 (802) 379-421 | Ship To Custo Attn: Martha King BUSY PLACE 1275 Washington St. Apt #3 San Francisco, CA, United St | | BUS12 |
| Department | Class | Buyer | | | |
| None | | | | | |
| Agent Group | Terms | Division | | | |
| Houseusd | Credit Card | Gordon Fabrics | | | |
| Invoice Date | Order Date | Cancel Date | | | |
| 2021-11-26 | 2021-11-19 | | Ship Via: Ups Ground | | |
| Cat Product | Color | Dim Unit | s Sh | ip Price | Amount |
| REG EVEREST Everest QTY 6.00 | Made In: China Black | REG HTS: 6001.22.0000 | 6 Mmf Knit Fabric | .00 16.25 | 97.50 |
| | Made In: China | | | | |
| REG GENEVA | Ivory | REG | | .30 15.65 | 192.50 |
| Geneva | | HTS: 5408.22.1000 | Mmf Woven Fabric | | |
| QTY 12.30 | | | | | |
| REG HARPER Harper QTY 11.00 | Made In: China Marsala | REG HTS: 5516.12.0090 | 11 Mmf Woven Fabric | .00 10.95 | 120.45 |
| REG HORIZON Horizon QTY | Made In: China Mulberry | REG HTS: 5516.12.0020 | 9 Mmf Woven Fabric | .60 12.90 | 123.84 |
| 9.60 | Made In: Turkey | | | | |
| REG OLIVIA-2633 Olivia - 2633 (Dig QTY 5.00 | Blush/Copper | REG HTS: 5516.14.0095 | 5 Mmf Woven Fabric | .00 11.45 | 57.25 |
| | Made In: China | | | | |
| REG SELENA-2629 Selena - 2629 QTY | Magenta | REG HTS: 5212.15.6040 | 5 Cotton Woven Fabric | .00 15.20 | 76.00 |
| 5.00 | | | | | |
| | | | | | |
| Testing and inspection of all fa | in payment accepted without written autho bric before cutting is required. Seller's liab | | Qty: 48.9 | Subtotal: | 667.54 0.00 |
| fabric only. | | | Weight: | Freight: | 41.04 |
| | | | Boxes: | Ins/Other: | 0.00 |
| | | | | No Sales Tax 0.00% | 0.00 |
| | | | Fed. Tax: 102150570 | 0.00 /0 | 0.00 |
| | | | | No Sales Tax 0.00% | 0.00 |
| | | Page 1 / 1 | Printed on 2021-11-26 | Total: USD | 708.58 |

П

SAMPLE DEVELOPMEN PURCHASE ORDER:

| Website Email www.busyplacesf.com PO Number PO_002101 Company Address 1275 Washington St. Apt 3 | 902 270 4214 | Data | November 27 2021 | |
|--|------------------------------|---|---|-----------------------|
| Part | | _ | | • |
| 1275 Washington St. Apt 3 | • • | 1 O Number | 10_002101 | - |
| Vendor Name | - " | | | |
| Nendor Name | | = | | |
| Vendor Name | | - | | |
| Nebsite | 94108 | <u>-</u> | | |
| Contact Ernin Bellito ernin@the-evans-group.com ernin@the-evans-group.com ernin@the-evans-group.com | The Evans Group | | | |
| ### Email #### erin@the-evans-group.com Address | https://tegintl.com/ | | | |
| Address 1926 E. 7th Street, Suite B, Los Angeles, CA 90021 Phone Number 800-916-0910 Ship To BUSY PLACE Name c/o Martha King 1275 Washington St. Apt 3 San Francisco CA Phone Number 94108 Details Quantity Unit Price Total Sample Development FA22_3302 Ozzy Dress (existing digital pattern) Sample Dev Cost 1 350 350 Pattern Check 1 165 165 Sample Development FA22_3328 Parkwide Coat (existing digital pattern) Sample Dev Cost 1 350 350 Pattern Check 1 165 165 Sample Development FA22_3328 Parkwide Coat 1 350 350 Pattern Check 1 165 165 Sample Development Sp23_2102 Sonoma Jumpsuit (existing digital pattern) Sample Dev Cost 1 350 350 Pattern Check 1 165 165 Additional Notes/Special Instructions 5 165 Pattern Check 1 165 165 Additional Notes/Special Instructions 5 1/1/2022 DELIVERY DATE: 1/14/2022 CANCELLATION DATE: 1/14/2022 CANCELLATION DATE: 1/1/2022 PAYMENT TERMS COD | | | | |
| Los Angeles, CA 90021 | erin@the-evans-group.com | | | |
| Ship To BUSY PLACE C/o Martha King 1275 Washington St. Apt 3 San Francisco CA Phone Number 802-379-4214 | 1926 E. 7th Street, Suite B, | | | |
| Name | Los Angeles, CA 90021 | Phone Number | 800-916-0910 | - |
| 1275 Washington St. Apt 3 San Francisco CA | BUSY PLACE | | | |
| San Francisco CA 94108 Details Cexisting digital pattern) Sample Development FA22_3302 Ozzy Dress (existing digital pattern) Sample Development FA22_3328 Parkwide Coat (existing digital pattern) Sample Development FA22_3328 Parkwide Coat (existing digital pattern) Sample Development PA22_3328 Parkwide Coat (existing digital pattern) Sample Development Pattern Check 1 350 350 350 350 350 350 350 350 350 350 | c/o Martha King | | | |
| Pattern Check 1 350 35 | 1275 Washington St. Apt 3 | | | |
| Patent P | | Phone Number | 802-379-4214 | |
| Details Quantity Unit Price Total Sample Development FA22_3302 Ozzy Dress (existing digital pattern) Sample Dev Cost 1 350 350 Pattern Check 1 1 165 165 Sample Development FA22_3328 Parkwide Coat (existing digital pattern) Sample Dev Cost 1 350 350 Pattern Check 1 1 350 350 Pattern Check 1 1 165 165 Sample Development SP23_2102 Sonoma Jumpsuit (existing digital pattern) Sample Dev Cost 1 350 350 Pattern Check 1 1 350 350 Pattern Check 1 1 350 350 Sample Development SP23_2102 Sonoma Jumpsuit (existing digital pattern) Sample Dev Cost 1 1 350 350 Pattern Check 1 1 165 165 Additional Notes/Special Instructions DELIVERY DATE: 1/14/2022 CANCELLATION DATE: 1/14/2022 PAYMENT TERMS COD | | | 002 373 4214 | - |
| Sample Development FA22_3302 Ozzy Dress | 34100 | | Unit Price | Total |
| Pattern Check | FA22_3302 Ozzy Dress | | | |
| Sample Development FA22_3328 Parkwide Coat (existing digital pattern) Sample Dev Cost 1 350 350 Pattern Check 1 165 165 Sample Development SP23_2102 Sonoma Jumpsuit (existing digital pattern) Sample Dev Cost 1 350 350 Pattern Check 1 165 165 Pattern Check 1 165 165 Additional Notes/Special Instructions DELIVERY DATE: 1/14/2022 CANCELLATION DATE: 1/12022 PAYMENT TERMS COD | Sample Dev Cost | 1 | 350 | 350 |
| (existing digital pattern) Sample Dev Cost 1 350 350 Pattern Check 1 165 165 Sample Development SP23_2102 Sonoma Jumpsuit 1 350 350 (existing digital pattern) Sample Dev Cost 1 165 165 Pattern Check 1 165 165 Additional Notes/Special Instructions Subtotal 1545 DELIVERY DATE: 1/14/2022 Tax: CA 7.25% N/A for resale good CANCELLATION DATE: 1/1/2022 Total 1545.00 | Pattern Check | 1 | 165 | 165 |
| (existing digital pattern) Sample Dev Cost 1 350 350 Pattern Check 1 165 165 Sample Development SP23_2102 Sonoma Jumpsuit 1 350 350 (existing digital pattern) Sample Dev Cost 1 165 165 Pattern Check 1 165 165 Additional Notes/Special Instructions Subtotal 1545 DELIVERY DATE: 1/14/2022 Tax: CA 7.25% N/A for resale good CANCELLATION DATE: 1/1/2022 Total 1545.00 | | | | |
| Pattern Check | FA22_3328 Parkwide Coat | | | |
| Sample Development SP23_2102 Sonoma Jumpsuit | Sample Dev Cost | | | 350 |
| (existing digital pattern) Sample Dev Cost 1 350 350 Pattern Check 1 165 165 Additional Notes/Special Instructions | Pattern Check | 1 | 165 | 165 |
| Pattern Check | SP23_2102 Sonoma Jumpsuit | | | |
| Additional Notes/Special Instructions DELIVERY DATE: 1/14/2022 CANCELLATION DATE: 1/1/2022 PAYMENT TERMS COD Subtotal 1545 Tax: CA 7.25% N/A for resale good Total 1545.00 | Sample Dev Cost | 1 | 350 | 350 |
| DELIVERY DATE: 1/14/2022 Tax: CA 7.25% N/A for resale good CANCELLATION DATE: 1/1/2022 Total 1545.00 PAYMENT TERMS COD Total 1545.00 | Pattern Check | 1 | 165 | 165 |
| DELIVERY DATE: 1/14/2022 Tax: CA 7.25% N/A for resale good CANCELLATION DATE: 1/1/2022 Total 1545.00 PAYMENT TERMS COD | | | | |
| DELIVERY DATE: 1/14/2022 Tax: CA 7.25% N/A for resale good CANCELLATION DATE: 1/1/2022 Total 1545.00 PAYMENT TERMS COD | | | | |
| DELIVERY DATE: 1/14/2022 Tax: CA 7.25% N/A for resale good CANCELLATION DATE: 1/1/2022 Total 1545.00 PAYMENT TERMS COD | | i | | |
| PAYMENT TERMS COD | structions | | Subtotal | 1545 |
| | | <u> </u> | | |
| SHIPMENT TERMS UPS FREIGHT Print Name | 1/14/2022 | _ | Tax: CA 7.25% | N/A for resale good |
| | 1/14/2022 1/1/2022 | ! | Tax: CA 7.25% | N/A for resale good |
| | 1/14/2022 1/1/2022 COD | <u>!</u> | Tax: CA 7.25% | N/A for resale good |
| DELIVERY DATE: CANCELLATION DATE: PAYMENT TERMS | | hello@busyplacesf.com 1275 Washington St. Apt 3 San Francisco CA 94108 The Evans Group https://tegintl.com/ Erin Belitto erin@the-evans-group.com 1926 E. 7th Street, Suite B, Los Angeles, CA 90021 BUSY PLACE c/o Martha King 1275 Washington St. Apt 3 San Francisco CA 94108 FA22_3302 Ozzy Dress Sample Dev Cost Pattern Check FA22_3328 Parkwide Coat Sample Dev Cost Pattern Check SP23_2102 Sonoma Jumpsuit Sample Dev Cost | www.busyplacesf.com hello@busyplacesf.com 1275 Washington St. Apt 3 San Francisco CA 94108 The Evans Group https://tegintl.com/ Erin Belitto erin@the-evans-group.com 1926 E. 7th Street, Suite B, Los Angeles, CA 90021 Phone Number BUSY PLACE c/o Martha King 1275 Washington St. Apt 3 San Francisco CA Phone Number 94108 Quantity FA22_3302 Ozzy Dress Sample Dev Cost Pattern Check 1 FA22_3328 Parkwide Coat Sample Dev Cost Pattern Check 1 SP23_2102 Sonoma Jumpsuit Sample Dev Cost 1 | PO Number PO_002101 |

| Website Email www.busyplacesf.com helio@busyplacesf.com helio@busyplacesf.com PO Number PO_002102 Company Address 1275 Washington St. Apt 3 Again Francisco CA 94108 Vendor Name The Evans Group Hutos./Regint.com/ Frin Beltto Email erin@the-evans-group.com Frin Beltto Email erin@the-evans-group.com Address 1926 E. 7th Street, Suite B, Los Angeles, CA 90021 Phone Number 800-916-0910 Ship To BUSY PLACE c/O Martha King 1275 Washington St. Apt 3 San Francisco CA Phone Number 802-379-4214 Details Quantity Unit Price Total PRODUCTION RUN FA22_3302 Ozzy Dress 100 85 8500 FA22_3328 Parkwide Coat 100 120 12000 FA22_3328 Parkwide Coat 100 65 6500 Additional Notes/Special Instructions SP23_2102 Sonoma Jumpsuit 100 65 6500 Additional Notes/Special Instructions 7/14/2022 Tax: CA 7.25% N/A for resale goo PROMORY ITERMS COD Total 18500.00 | Phone Number | 802-379-4214 | Date | December | 27 2021 | |
|--|--------------------------------------|------------------------------|--------------|--------------|---------|-------|
| 1275 Washington St. Apt 3 | Website | www.busyplacesf.com | PO Number | PO_002102 | | |
| San Francisco CA | Email | hello@busyplacesf.com | | | | |
| Section Sect | Company Address | 1275 Washington St. Apt 3 | | | | |
| Vendor Name | | San Francisco CA | | | | |
| Website Contact https://legintl.com/ Contact Erin Bellito Email erin@the-evans-group.com Address 1926 E. 7th Street, Suite B, Los Angeles, CA 90021 Phone Number Ship To BUSY PLACE Name c/o Martha King 1275 Washington St. Apt 3 San Francisco CA Phone Number 802-379-4214 94108 94108 Details Quantity Unit Price Total PRODUCTION RUN FA22_3302 Ozzy Dress 100 85 8500 FA22_3328 Parkwide Coat 100 120 12000 SP23_2102 Sonoma Jumpsuit 100 65 6500 Additional Notes/Special Instructions Subtotal 18500 DELIVERY DATE: 7/14/2022 Tax: CA 7.25% N/A for resale goo CANCELLATION DATE: 7/1/2022 Total 18500.00 | | 94108 | | | | |
| Website Contact https://lagintl.com/ Email erin@the-evans-group.com Address 1926 E. 7th Street, Suite B, Los Angeles, CA 90021 Phone Number 800-916-0910 Ship To BUSY PLACE Name c/o Martha King 1275 Washington St. Apt 3 San Francisco CA Phone Number 802-379-4214 94108 Details Quantity Unit Price Total PRODUCTION RUN FA22_3302 Ozzy Dress 100 85 8500 FA22_3328 Parkwide Coat 100 120 12000 SP23_2102 Sonoma Jumpsuit 100 65 6500 Additional Notes/Special Instructions Subtotal 18500 DELIVERY DATE: 7/14/2022 Tax: CA 7.25% N/A for resale goo CANCELLATION DATE: 7/12/2022 CANCELLATION DATE: 7/12/2022 | | | | | | |
| Contact Erin Belitto erin@ithe-evans-group.com eri | Vendor Name | The Evans Group | | | | |
| ### Email #### erin@the-evans-group.com Address | Website | https://tegintl.com/ | | | | |
| Address 1926 E. 7th Street, Suite B, Los Angeles, CA 90021 Phone Number 800-916-0910 Ship To BUSY PLACE Name c/o Martha King 1275 Washington St. Apt 3 San Francisco CA Phone Number 802-379-4214 PRODUCTION RUN FA22_3302 Ozzy Dress 100 85 8500 FA22_3328 Parkwide Coat 100 120 12000 SP23_2102 Sonoma Jumpsuit 100 65 6500 SP23_2102 Sonoma Jumpsuit 100 65 6500 Additional Notes/Special Instructions DELIVERY DATE: 7/14/2022 CANCELLATION DATE: 7/14/2022 Tax: CA 7.25% N/A for resale goo Total 18500.00 | Contact | | | | | |
| Los Angeles, CA 90021 Phone Number 800-916-0910 Ship To BUSY PLACE (/o Martha King 1275 Washington St. Apt 3 | Email | erin@the-evans-group.com | | | | |
| Ship To BUSY PLACE Name c/o Martha King 1275 Washington St. Apt 3 San Francisco CA Phone Number 802-379-4214 94108 Details Quantity Unit Price Total PRODUCTION RUN FA22_3302 Ozzy Dress 100 85 8500 FA22_3328 Parkwide Coat 100 120 12000 FA22_3328 Parkwide Coat 100 65 6500 SP23_2102 Sonoma Jumpsuit 100 65 6500 Additional Notes/Special Instructions DELIVERY DATE: 7/14/2022 CANCELLATION DATE: 7/14/2022 CANCELLATION DATE: 7/14/2022 Total 18500.00 | Address | 1926 E. 7th Street, Suite B, | | | | |
| Name | | Los Angeles, CA 90021 | Phone Number | 800-916-0910 | | |
| Name | <u> </u> | | | | | |
| 1275 Washington St. Apt 3 San Francisco CA 94108 Details PRODUCTION RUN FA22_3302 Ozzy Dress 100 FA22_3328 Parkwide Coat SP23_2102 Sonoma Jumpsuit 100 SP23_2102 Sonoma Jumpsuit Additional Notes/Special Instructions DELIVERY DATE: 7/14/2022 CANCELLATION DATE: 7/14/2022 Total Phone Number 802-379-4214 Unit Price Total 85 8500 85 85 8500 85 8500 85 85 8500 85 85 8500 85 85 8500 85 85 8500 85 85 8500 85 85 8500 85 85 8500 85 85 85 8500 85 85 8500 85 85 85 85 85 85 85 85 85 85 85 85 85 | | | | | | |
| San Francisco CA Phone Number 802-379-4214 94108 | Name | | | | | |
| SP23_2102 Sonoma Jumpsuit 100 65 6500 | | 1275 Washington St. Apt 3 | | | | |
| Details | | San Francisco CA | Phone Number | 802-379-4214 | | |
| PRODUCTION RUN FA22_3302 Ozzy Dress 100 85 8500 FA22_3328 Parkwide Coat 100 120 12000 SP23_2102 Sonoma Jumpsuit 100 65 6500 SP23_2102 Sonoma Jumpsuit 100 65 6500 Additional Notes/Special Instructions DELIVERY DATE: 7/14/2022 CANCELLATION DATE: 7/14/2022 Total 18500.00 | | 94108 | | | | |
| FA22_3328 Parkwide Coat 100 120 12000 SP23_2102 Sonoma Jumpsuit 100 65 6500 Additional Notes/Special Instructions DELIVERY DATE: 7/14/2022 CANCELLATION DATE: 7/1/2022 Total 18500.00 | Details | | Quantity | Unit Price | | Total |
| SP23_2102 Sonoma Jumpsuit 100 65 6500 Additional Notes/Special Instructions DELIVERY DATE: 7/14/2022 CANCELLATION DATE: 7/1/2022 Total 18500.00 | PRODUCTION RUN | FA22_3302 Ozzy Dress | 100 | | 85 | 8500 |
| SP23_2102 Sonoma Jumpsuit | | | | | | |
| SP23_2102 Sonoma Jumpsuit | | | | | | |
| SP23_2102 Sonoma Jumpsuit 100 65 6500 | | | 100 | | 400 | |
| Additional Notes/Special Instructions DELIVERY DATE: 7/14/2022 CANCELLATION DATE: 7/1/2022 Total 18500.00 | | FA22_3328 Parkwide Coat | 100 | | 120 | 12000 |
| Additional Notes/Special Instructions DELIVERY DATE: 7/14/2022 CANCELLATION DATE: 7/1/2022 Total 18500.00 | | | | | | |
| Additional Notes/Special Instructions DELIVERY DATE: 7/14/2022 CANCELLATION DATE: 7/1/2022 Total 18500.00 | | | | | | |
| DELIVERY DATE: 7/14/2022 Tax: CA 7.25% N/A for resale goo CANCELLATION DATE: 7/1/2022 Total 18500.00 | | SP23_2102 Sonoma Jumpsuit | 100 | | 65 | 6500 |
| DELIVERY DATE: 7/14/2022 Tax: CA 7.25% N/A for resale goo CANCELLATION DATE: 7/1/2022 Total 18500.00 | | | | | | |
| DELIVERY DATE: 7/14/2022 Tax: CA 7.25% N/A for resale goo CANCELLATION DATE: 7/1/2022 Total 18500.00 | | | | | | |
| DELIVERY DATE: 7/14/2022 Tax: CA 7.25% N/A for resale goo CANCELLATION DATE: 7/1/2022 Total 18500.00 | | | | | | |
| DELIVERY DATE: 7/14/2022 Tax: CA 7.25% N/A for resale goo CANCELLATION DATE: 7/1/2022 Total 18500.00 | | | | | | |
| DELIVERY DATE: 7/14/2022 Tax: CA 7.25% N/A for resale goo CANCELLATION DATE: 7/1/2022 Total 18500.00 | | | | | | |
| DELIVERY DATE: 7/14/2022 Tax: CA 7.25% N/A for resale goo CANCELLATION DATE: 7/1/2022 Total 18500.00 | | etructions | | Subtotal | | 18500 |
| CANCELLATION DATE: 7/1/2022 Total 18500.00 | Additional Notes (Special In | • | | | | |
| 7/2/202 | | 1/14/2022 | \dashv | | | |
| | DELIVERY DATE: | 7/1/2022 | | | | |
| SHIDMENT TERMS FOR Drint Name | DELIVERY DATE: CANCELLATION DATE: | | \dashv | Total | | |
| | DELIVERY DATE: CANCELLATION DATE: | | Print Name | Total | | |

BULK PRODUCTION

PURCHASE ORDER:







Jesse Blouse





Jesse Blouse








Parkwide Coat





Parkwide Coat












Ozzy Dress





Fulton Jeans





Fulton Jeans





Claire Pants





Claire Pants





Sonoma Jumpsuit





Sonoma Jumpsuit



