


FSH 632 Trend Analysis & Product Development : Final Project : Alan Tung

In this fast-paced modern world we live in, our daily life is filled with stress and often leads to aches and pain on our bodies. The urban Zen trench coat was inspired by the healing power of ancient Chinese acupuncture techniques, by placing magnets at those acupuncture points located around the waist area to provide the wearer of this trench coat some magnetic field therapy. Allowing the wearer to have a **Zen & Healing** moment even while she was busy running errands or in her office working.





Trends



Luxe Denim

Clean Crisp Lines







Trench Coat

URBAN ZEN

Cotton Denim & lurex







3mm Sequins & Glass Beads





URBAN ZEN Magnetic Field Therapy Fashion



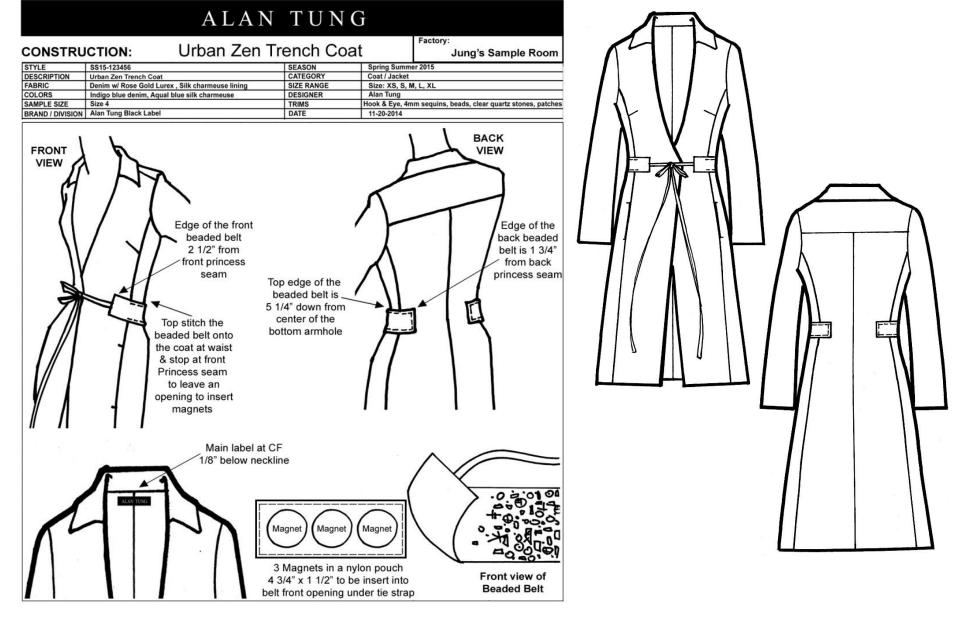


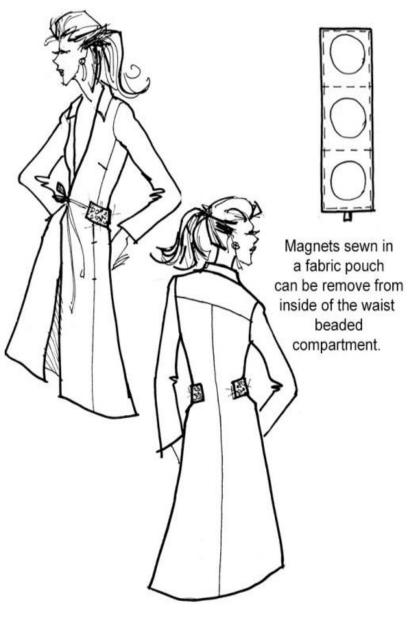
ALAN TUNG

ALAN TUNG

URBAN ZEN


			0	ESIGN WORKSHEET		2.5.2		3 13	3 S	22.53		225	Factory:		
STYLE	SS15-123456	SEASON	Spring Summer 2015		SPEC S	HEET: Urb	oan Z	Zen [Denir	n Tre	ench	Coat	June	's Sample R	Room
DESCRIPTION	Urban Zen Denim Trentch Coat	CATEGORY	Coat / Jacket											o campio i	toom
FABRIC	Denim w/ Rose Gold Lurex , Silk charmeuse lining	SIZE RANGE	XS (2), S (4), M (6), L (8), XL (10) Alan Tung		STYLE	SS15-123456	Cast			SEASC		Spring Sumn Coat / Jacket			
COLORS SAMPLE SIZE	Indigo blue denim, Aqual blue silk charmeuse Size 4	DESIGNER TRIMS	Hook & Eye, 4mm sequins, beads	clear quartz stones, patches	DESCRIPTION FABRIC	Urban Zen Denim Trench Denim w/ Rose Gold Lurex		mousolini	00	SIZE R				(10)	
	Alan Tung Black Label	DATE	11-20-2014	, quarte otorico, patorico	COLORS					DESIG		Size: XS (2), S (4), M (6), L (8), XL (10) Alan Tung			
								TRIMS		Hook & Eye, 4mm sequins, beads, clear quartz stones,		s, patches			
									DATE						
								[RVSD		APPRVD				-
							Size 4	1ST FIT	SPEC	2ND FIT	SPEC		SKETCH	4	
					Body Length fr	rom HPS	40				40	-	-		
					Cross Shoulde	er	15 3/4				15 3/4		1		
					Cross Chest 1	" Below Armhole	17	· · · · · · · · · · · · · · · · · · ·			17	A	5		
		_			Front Neck Dr		14 1/4				14 1/4				
					Back Neck Dr	op	1/2				1/2				
		10 m 1				t Closure Point	15 1/2				15 1/2		LAN		
						Point to Hem Length	24 1/2				24 1/2		17/1		
					Front Collar w		3 3/4				3 3/4		///	0	
			Λ		Back Collar He	A DECEMBER OF A	1 1/2				1 1/2			$ \frown $	
1					Shoulder Drop		1 1/2				1 1/2		A I IFA		N
1					Bust Dart Leng		2 1/4		-		2 1/4				41
						m Start at (from HPS)	8 3/4		-		8 3/4				
			Λ\ Ι			incess Sceam fr Armhole		-			2 1/2				Λ
							15		-		15			$\lambda \mid I$	1
			2 Sec.		Waist (16" from	1.000	18 1/2				18 1/2			$\Lambda \mid \Pi$	Λ
				411 1	Hip (24" from H	and the second se		-	-		25 1/2			b d	
						from Top of Armhole	25 1/2							Π Π	
						s from bottom of beaded patch	3 1/2				3 1/2				VI I
					Front Pocket O		6				6				
1 1						@ Hem to CF edge	8				8				
					Sleeve opening	<u> </u>	5				5				
						es @ Waist - Height	2 1/4				2 1/4				
						es @ Waist - Length	8 1/2		-		8 1/2		1		
			5 V 1 12			Straps @ CF - Length	31 1/4				31 1/4				11
						Straps @ CF - Width	3/8				3/8				11
					Back Yoke Hei		4				4				11
1.0						ss Back Length	15	-			15				11
		I			CB Seam Leng		36			-	36				
						o Armhole Length	4 1/2	-			4 1/2		-		
				2 A 6		eam Starts Below Bk Yoke				-	4 1/2				
						Seam @ Hem to CB	8 3/4				8 3/4				
						eam to Waist Length	11 3/4				11 3/4				
						ement from CF Closure Point					1 3/4				
			<i>1</i> 0			Length x Height	4.5 x 1.5				4.5 x 1.5				
					COMMENTS:								APPROVALS:		
1					Diaco met	n lana halaw hart -	ooklin	000							
					With the state of	n logo below back n		-							
				- I	Care label	under the main labe	el @ ins	side CB	8 necklin	ne					
					1" Fold up	hem inside of the co	oat								
					Hook & Ey	ye 1 1/2" away from	CF clos	sure po	int						
		lends				ching anywhere exce				has @	waist				
						anywhere exce	oprarti	ie bedu	iou pato	ines w	waist		1		





		AL	AN	T	UΝ	G			
POM : Urba	n Zer	n Dei	nim ⁻	Trend	ch C	oat		Factory: Jung's Sample Room	
STYLE SS15-123456				SEASC		Sp	ring Summ	er 2015	
DESCRIPTION Urban Zen Denim Tree				CATEG			at / Jacket		
FABRIC Denim w/ Rose Gold Lu			ng	SIZE R			ze: XS, S, I	VI, L, XL	
COLORS Indigo blue denim, Aqu SAMPLE SIZE Size 4	al blue silk cl	harmeuse		DESIG			an Tung	nm seguins, beads, clear guartz stones, patches	
SAMPLE SIZE Size 4 BRAND / DIVISION Alan Tung Black Label				DATE			-20-2014	nm sequins, beads, clear quartz stones, patches	
BRAND / DIVISION Ann Tung Didok Caber	1	1			-		20-2014		
	TOL + 1/8	TOL - 1/8	XS	S	м	L	XL	ATA	
Body Length from HPS	1/8	1/8	-1	-1	0	+1	+1		
Cross Shoulder	1/8	1/8	-1/2	-1/2	0	+1/2	+1/2		
Cross Chest 1" Below Armhole	1/8	1/8	-1	-1	0	+1	+1		
Front Neck Drop	1/8	1/8	-1/4	-1/4	0	+1/4	+1/4		
Back Neck Drop	1/8	1/8	0	0	0	0	0		
Collar To Front Closure Point	1/8	1/8	-1/4	-1/4	0	+1/4	+1/4		
Front Closure Point to Hem Length	1/8	1/8	-1/2	-1/2	0	+1/2	+1/2		
Front Collar width	1/8	1/8	1/4	1/4	0	1/4	1/4		
Back Collar Height	1/8	1/8	0	0	0	0	0		
Shoulder Drop from HPS	1/8	1/8	0	0	0	0	0		
Bust Dart Length	1/8	1/8	-1/4	-1/4	0	+1/4	+1/4		
Princess Seam Start at (from HPS)	1/8	1/8	-1/4	-1/4	0	+1/4	+1/4	1 <i> </i>	
Bust Dart on Princess Sceam fr Armho		1/8	-1/4	-1/4	0	+1/4	+1/4		
Waist (16" from HPS)_	1/8	1/8	-1	-1	0	+1	+1		
Hip (24" from HPS)	1/8	1/8	-1	-1	0	+1	+1		
Sleeve Length from Top of Armhole	1/8	1/8	-1/2	-1/2	0	+1/2	+1/2		
Front Pocket Starts from bottom of beaded part		1/8	-1/2	-1/2	0	+1/2	+1/2		
Front Pocket Opening	1/8	1/8	-1/4	-1/4	0	+1/4	+1/4		
Princess Seam @ Hem to CF edge	1/8	1/8	-1/2	-1/2	Ő	+1/2 +1/2 +1/4	+1/2 +1/2 +1/4 +1/4 +1/4 +1/2		
Sleeve opening	1/8	1/8		-1/2	0				
Beaded Patches @ Waist - Height	1/8	1/8	-1/4	-1/4	Ō				
Beaded Patches @ Waist - Length	1/8	1/8	-1/4	-1/4	0	+1/4		1 / A\ /A \	
Self Fabric Tie Straps @ CF - Length		1/8	-1/2		0	+1/2			
Self Fabric Tie Straps @ CF - Width	1/8	1/8	0	0	Ő	0	0		
Back Yoke Height @ CB	1/8	1/8	-1/2	-1/2	0	+1/2	+1/2		
Back Yoke Cross Back Length	1/8	1/8	-1/2	-1/2	Ō	+1/2	+1/2		
CB Seam Length	1/8	1/8	-1/2	-1/2	0	+1/2	+1/2		
HPS To Top Armhole Length	1/8	1/8	-1/4	-1/4	0	+1/4	+1/4	1 <i> </i>	
Back Princess Seam Starts Below Bk Yo		1/8	-1/2	-1/2	ŏ	+1/2	+1/2	1 <i> </i>	
Back Princess Seam @ Hem to CB	1/8	1/8	-1/2	-1/2	ŏ	+1/2	+1/2		
Back Yoke Seam to Waist Length	1/8	1/8	0	0	0	0	0	1 <i>I</i>	
Hook & Eye Placement from CF Closure Po		1/8	-1/4	-1/4	0	+1/4	+1/4		
Magnet Pouch Length x Height	0	0	0	0	0	0	0		
COMMENTS:								APPROVALS:	
Place main logo @ below in	side CB	necklin	е						
Care label under the main									
1" Fold up hem inside of the									
Hook & Eye 1 1/2" away fro	Hook & Eye 1 1/2" away from CF closure point								
No topstitching anywhere e	xcept at	the bea	ded pat	ches @	waist				


Label & Hang Tag



Magnetic Field Therapy Fashion

URBAN ZEN

Competitors





URBAN ZEN

You Don't Like Clothing with **Embellishments & Special Details?** Survey Do you have back pain? Do You Live In or Close By & Questionnaires A Big Metropolitan City? Your Monthly Shopping **Budgets Are More Than \$300?** A Survey was conducted **YES 5%** among 50 women aged between 30 to 60. They were **YES 75%** asked for their opinions on their fashion taste, shopping budgets, and if they have any **YES 85%** physical aches & pain cause by daily stress and the **YES 95%** type of shoes they wear

URBAN ZEN Magnetic Field Therapy Fashion

Conclusion

The Urban Zen Magnetic Field Therapy Trench Coat has combined the healing powers of ancient Chinese acupuncture points philosophy with the scientific based magnetic field therapy all into one; embedded into a stylish women's trench coat for the busy modern-day women. It provided the same healing effect as those magnetic braces & wraps from the pharmacy stores but without the bulk and unfashionable styling. We believe those 6 magnetic discs inserts inside of the beaded waist patches will help the wearer improve blood circulations, ease back pain and overall well-being, providing her a "Zen Moment" in her busy life.



URBAN ZEN

